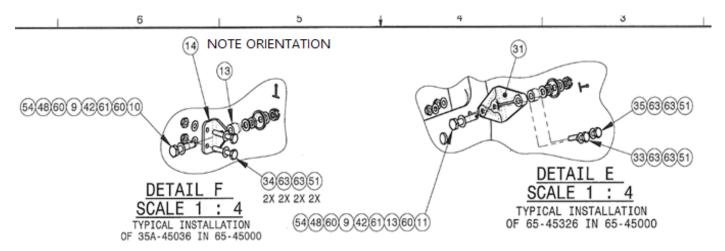
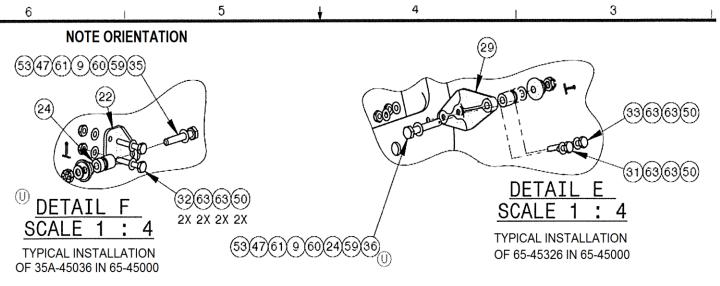
| 00 | 1. Release Date: 01/20/2022 |
|-----------|---|
| 65-45000 | 2. Service Letter No.: SL54 65 |
| 4-0 | 3. Subject: Main Gear Lower |
| | 4. Part/Assembly No.: 65-45 |
| SL54 | 5. Float Model Affected: 665 |
| S | 6650 Model Floats, Serial N |
| | 6. Compliance: 🗌 Manda |
| Ш | 7. Approval: All information |
| | 8. Corrective Action: Non-rec |
| | 9. Estimated Time Required: |
| Щ | 10. Payments: 🗌 Credit to |
| SERVICE L | Aerocet has rearranged the low alignment. The new lower sprin positioned to match the existing bushings are installed opposite alignment. |

| 2. | Service Letter No.: SL54 65-45000 | | | | | | | | |
|------------|--|----------|--|--|--|--|--|--|--|
| 8. | Subject: Main Gear Lower Spring Attach Bracket | | | | | | | | |
| ۱. | Part/Assembly No.: 65-45000 | | | | | | | | |
| 5. | Float Model Affected: 6650 on Daher KODIAK 100 AMPHIBIAN | | | | | | | | |
| | 6650 Model Floats, Serial Numbers – 182-183 and previous | | | | | | | | |
| 5. | Compliance: 🗌 Mandatory 🗌 Recommended 🛛 🛛 Opt | ional | | | | | | | |
| ' . | Approval: All information provided is in accordance with approved data. | | | | | | | | |
| 8. | Corrective Action: Non-required. | | | | | | | | |
|). | . Estimated Time Required: 10 hours (RHS and LHS) | | | | | | | | |
| .0. | 0. Payments: Credit to Customer Under Warranty Kusto | mer Pays | | | | | | | |
| | | | | | | | | | |

Aerocet has rearranged the lower spring attach brackets for improved clearance and spring alignment. The new lower spring brackets have a ¼" greater offset from the bulkhead and are positioned to match the existing spring extension in the deployed condition. The new spring bushings are installed opposite of the old bushings on the upper spring bracket to improve spring alignment.



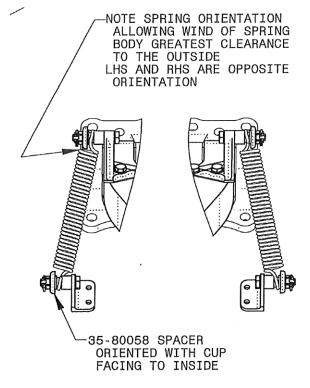


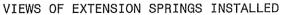


Bolts were 35-80060, ARE AN4C... Lower bracket fastener orientation reversed. 35-80058 SPACER orientation reversed in all positions.

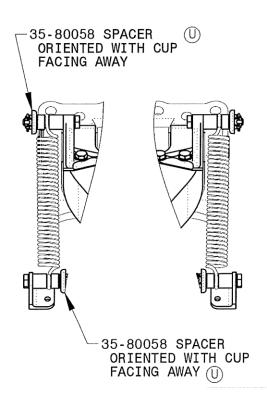


VIEWS OF EXTENSION SPRINGS INSTALLED WAS:





VIEWS OF EXTENSION SPRINGS INSTALLED IS:





| PARTS KIT | | | | | | | | |
|-------------|------------|------------|-------|---------------|--|--|--|--|
| ITEM NO. | QTY LHS | QTY RHS | ТҮРЕ | PART NUMBER | DESCRIPTION | | | |
| 21 | 2 | 2 | PART | 65-45045-L | LOWER SPRING BRACKET, LHS | | | |
| 22 | 2 | 2 | PART | 65-45045-R | LOWER SPRING BRACKET, RHS | | | |
| 53 | 4 | 4 | HRDWR | MS24665-153 | Cotter Pin | | | |
| 47 | 4 | 4 | HRDWR | MS17825-4 | Nut, Self Locking, Castellated, Non-Metallic | | | |
| 61 | 4 | 4 | HRDWR | NAS1149CO463R | Washer | | | |
| 9 | 4 | 4 | PART | 35-80058 | Spacer, Extension Spring | | | |
| 60 | 4 | 4 | HRDWR | NAS1149CO432R | Washer | | | |
| 59 | 4 | 4 | HRDWR | NAS1149CO416R | Washer | | | |
| 24 | 4 | 4 | PART | 65-45057 | SPRING BUSHING (4 PLACES) | | | |
| 35 | 2 | 2 | HRDWR | AN4C14 | BOLT, MACHINE, AIRCRAFT, STAINLES (CRES) | | | |
| 36 | 2 | 2 | HRDWR | AN4C16 | BOLT, MACHINE, AIRCRAFT, STAINLES (CRES) | | | |
| 11 | 2 | 2 | HRDWR | 35A-45095 | Extension Spring | | | |

-END-