

Release Date: 02/01/2017

Service Letter #: SL21 66-47200

Part/Assembly #: 66-47200

Float Model Affected: Aerocet Model 6650 floats

Approval: All information provided is in accordance with approved data.

Affected: Hydraulic Pump Motor

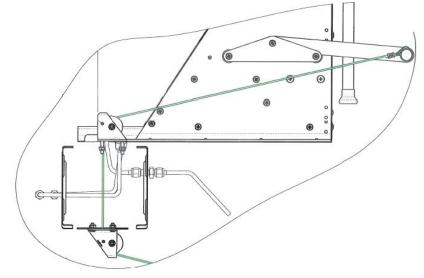
Reason for Change: Premature gear wear

Corrective Action: Remove and replace hydraulic pump motor.

Time Required: 1 hour

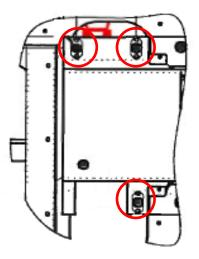
eplacement Instructions:

- 1. Aerocet is sending to you part # 66-47200 which is the complete pedestal, hydraulic assembly so that you will not experience significant down time.
- 2. Recommend moving pilot seat full aft or removing altogether for easy access.
- 3. Remove cable from water rudder retract handle.

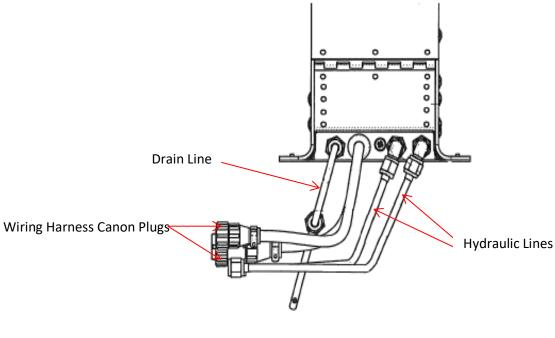


Caution: Weight of rudder will need to be lessened to ease removal.

4. Remove 3 screws from hydraulic shield.



- 5. Remove 4 screws from pedestal base.
- 6. Disconnect 2 hydraulic lines and one drain line from front of pedestal. Cap and plug as necessary.



FRONT VIEW

- 7. Under floor, disconnect two-wire harness canon plugs. (See above)
- 8. Remove pedestal from aircraft
- 9. Replace existing pedestal with supplied pedestal in same order as removal.
- 10. Call (208) 448-0400 for shipping voucher number and ship existing unit back to:

Aerocet, Inc. 265 Shannon Drive Priest River, ID 83865

NOTE: You will be billed \$10, 170.00 for each unit that is not returned within 30 days of receipt of the new assembly.

Rev	Date	Summary of Change	Authorized by
I/R	02/01/2017	Initial Release	LM
А	03/17/2020	Added release dateAdded revision record	LM

REVISION RECORD