## **Experimental Only**

## CUSTOMER PARTS LIST (CPL) FOR AEROCET MODEL 1500 AMPHIBIOUS FLOATS

INSTRUCTIONS FOR USE:

- 1) 15-CPL-COVER IS THE FIRST OF A NUMBER OF AEROCET ISSUED CATALOG PAGES THAT ARE COMPILED IN A .PDF FILE NAMED "1500 CPL ENTIRE". THESE DOCUMENTS ARE PROVIDED AS REFERENCES IN AEROCET MAINTENANCE MANUAL A-10066.
- 2) 15-CPL-COVER SHALL RECORD REVISIONS, ADDITIONS AND SUBTRACTIONS TO ANY OF THE APPLICABLE DOCUMENTATION LISTED.

INTERNAL USE ONLY: THE REVISION OF THIS COVER DOCUMENT SHALL MATCH THE REVISION OF 1500 CPL ENTIRE.PDF OR EQUIVALENT FILE.

AEROCET, INC. RESERVES THE RIGHT TO CANCEL, ADD OR CHANGE PARTS SHOWN IN THIS FIGURE WITHOUT NOTICE.	
	CUSTOMER PARTS LIST, TITLE, REV AND INDEX
	FILE NO. 15-CPL-COVER PO1
	CAD MODEL SERVICE MANUAL ILLUSTRATION/15-CPL-COVER SHEET 1 OF 3

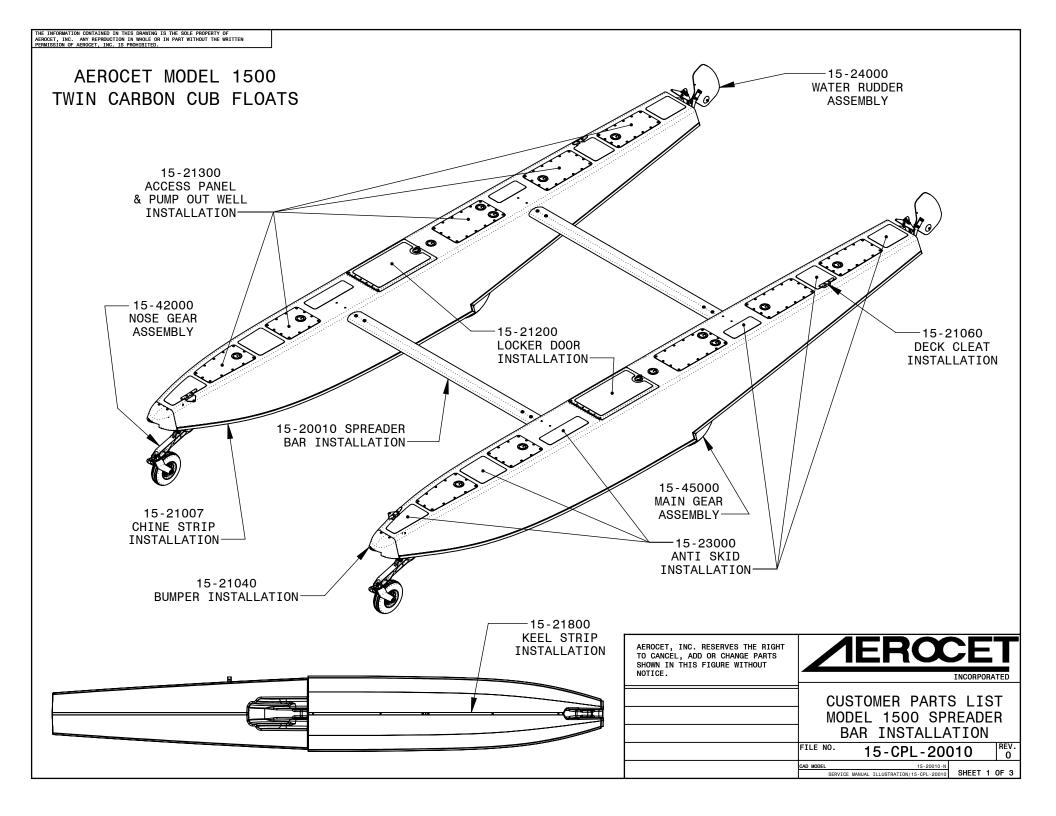
THE INFORMATION C	CONTAINED IN THIS	DRAWING IS THE	SOLE PROPERTY	OF
AEROCET, INC. AN	NY REPRDUCTION IN	WHOLE OR IN PAR	T WITHOUT THE	WRITTEN
PERMISSION OF AER	ROCET, INC. IS PRO	HIBITED.		

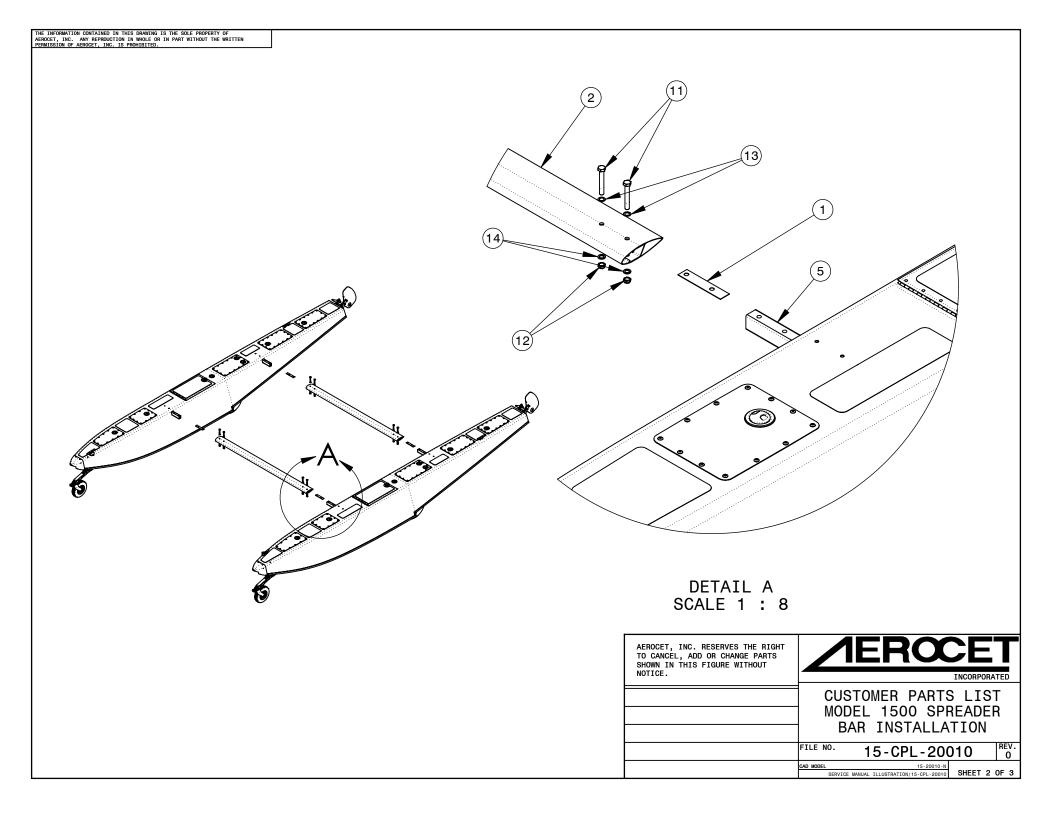
		REVISION RECORD	
	DATE	DESCRIPTION	DV
REVISION	DATE	DESCRIPTION	- BY
00	1/25/2016	INITIAL RELEASE	DJM
01	2/1/2016	ADDED 35-80027 PUMP-OUT PLUG TO 15-CPL-21300	DJM
02	2/11/2016	ADDED DWG # 15-CPL-45015, & 15-CPL-42020 TO PACKAGE	DJM
03	2/21/2017	Updated 15-CPL-42000 & 15-CPL-45000	DjM

AEROCET, INC. RESERVES THE RIGHT TO CANCEL, ADD OR CHANGE PARTS SHOWN IN THIS FIGURE WITHOUT NOTICE.	
	CUSTOMER PARTS LIST, TITLE, REV AND INDEX
	FILE NO. 15-CPL-COVER PO1
	CAD MODEL SERVICE MANUAL ILLUSTRATION/15-CPL-COVER SHEET 2 OF 3

DRAWING			Changed
NUMBER	REVISION	DESCRIPTION	Cha
15-CPL-20010	00	MODEL 1500 SPREADER BAR INSTALLATION	
15-CPL-21007	00	MODEL 1500 CHINE STRIP INSTALLATION	
15-CPL-21040	00	MODEL 1500 BUMPER INSTALLATION	
15-CPL-21060	00	MODEL 1500 CHLEAT INSTALLTION	
15-CPL-21100	00	MODEL 1500 SPREADER STUB INSTALLATION	
15-CPL-21200	00	MODEL 1500 LOCKER BAY INSTALLATION	
15-CPL-21300	01	MODEL 1500 ACCESS PANEL & PU, P OUT INSTALLATION	
15-CPL-21800	00	MODEL 1500 KEEL STRIP INSTALLATION	
15-CPL-23000	00	MODEL 1500 ANTI-SKID INSTALLATION	
15-CPL-24001	00	MODEL 1500 RUDDER ASSEMBLY AND INSTALLATION	
15-CPL-42000	01	MODEL 1500 NOSE GEAR ASSEMBLY	
15-CPL-42020	00	MODLE 1500 TENSIONER ASSEMBLY, NOSE GEAR	
15-CPL-42100	00	MODEL 1500 LOWER NOSE GEAR ASSEMBLY	
15-CPL-42300	00	MODEL 1500 ACTUATOR ASSEMBLY NOSE GEAR	
15-CPL-42400	00	MODEL 1500 OLEO ASSEMBLY, NOSE GEAR	
15-CPL-45000	01	MODEL 1500 MAIN GEAR ASSEMBLY AND INSTALLATION	
15-CPL-45015	00	MODEL 1500 BUSHING, TENSIONER ASSEMBLY, MAIN GEAR ASSEMBLY	
15-CPL-45100	00	MODEL 1500 LOWER MAIN GEAR ASSEMBLY	
15-CPL-45200	00	MODEL 1500 OLEO ASSEMBLY, MAIN GEAR	
15-CPL-45400	00	MODEL 1500 ACTUATOR ASSEMBLY , MAIN GEAR	
15-CPL-51040	00	MODLE 1500 FLOAT WHEEL ASSEMBLY, NOSE GEAR	
15-CPL-51070	00	MODEL 1500 FLOAT WHEEL ASSEMBLY, MAIN GEAR	

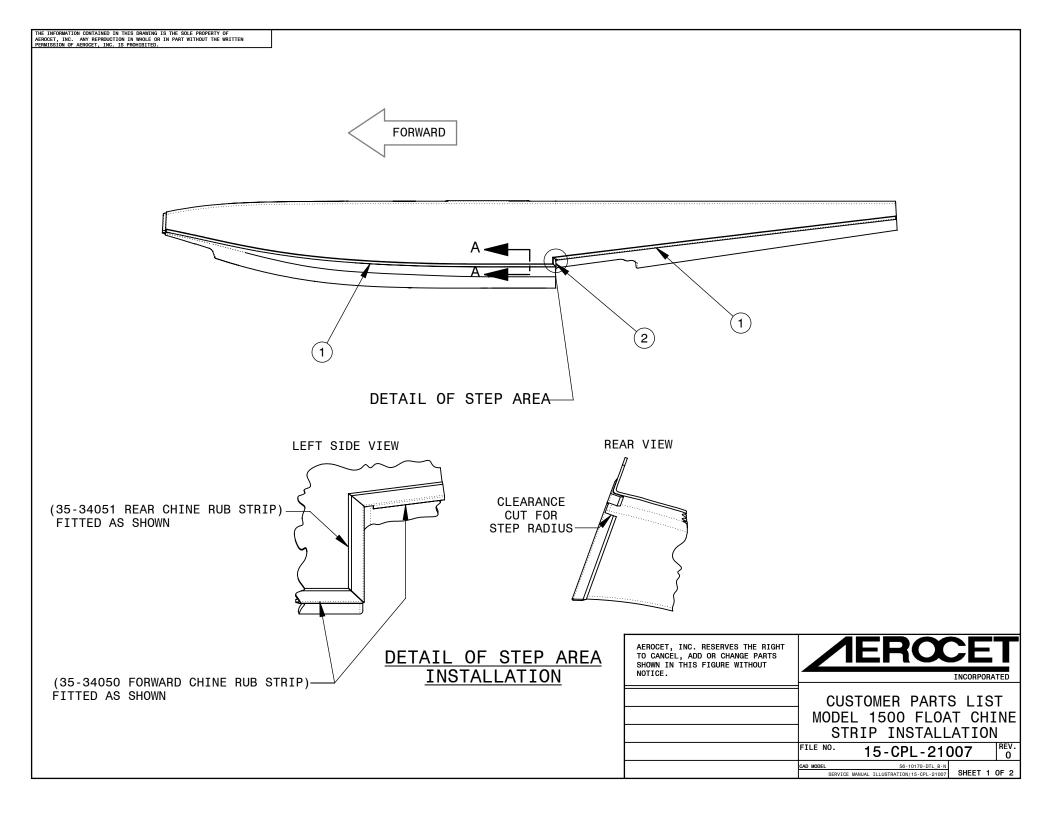
AEROCET, INC. RESERVES THE RIGHT TO CANCEL, ADD OR CHANGE PARTS SHOWN IN THIS FIGURE WITHOUT NOTICE.	
	CUSTOMER PARTS LIST, TITLE, REV AND INDEX
	FILE NO. 15-CPL-COVER PO1
	CAD MODEL SERVICE MANUAL ILLUSTRATION/15-CPL-COVER SHEET 3 OF 3



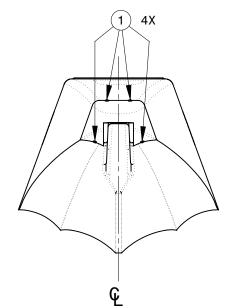


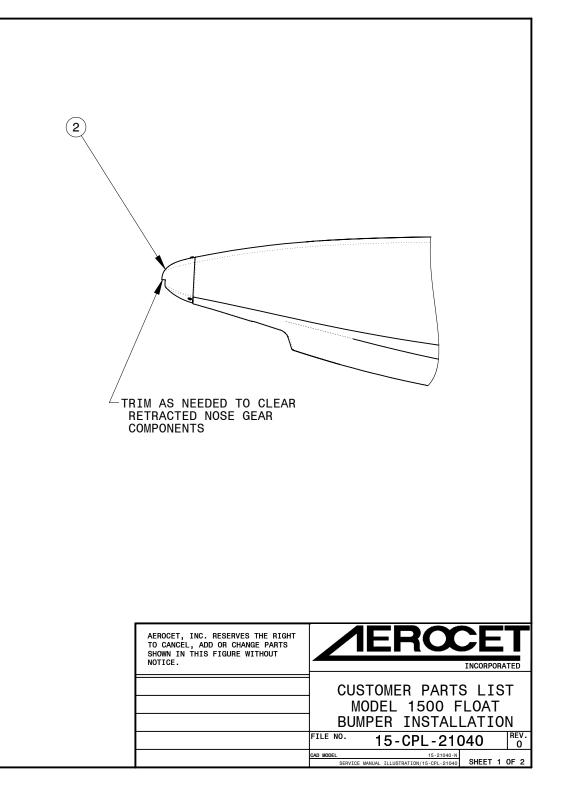
THE INFORMATION CONTAINED IN THIS DRAWING IS THE SOLE PROPERTY OF AEMOSET, INC. ANY MERPROUCTION IN WHOLE OR IN PART WITHOUT THE WRITTEN PERMISSION OF AEROCET, INC. IS PROHIBITED.					
	PARTS LIST FOR 15-2			20010 SPREADER BAR INSTALLATION	
ITEM NO.	QTY	TYPE	PART NUMBER	DESCRIPTION	
1	4	PART	15-20012-40	SHIM, SPREADER BAR	
2	2	PART	15-20015	SPREADER BAR, 1500 SERIES FLOATS	
3	1	ASSY	15-21040	BUMPER INSTALLATION	
4	1	ASSY	15-21060-L	DECK CLEAT INSTALLATION, LHS	
5	1	ASSY	15-21100-L	SPREADER STUB INSTALLATION	
6	1	ASSY	15-23000-L	ANTI-SKID INSTALLATION	
7	1	ASSY	15-24000-L	WATER RUDER ASSEMBLY, LHS	
8	1	ASSY	15-40000-R	FLOAT ASSEMLY, RHS, AEROCET MODEL 1500 FLOATS	
9	1	ASSY	15-42000	NOSE GEAR ASSEMBLY AND INSTALLATION	
10	1	ASSY	15-45000	MAIN GEAR ASSEMBLY AND INSTALLATION	
11	8	HRDWR	AN6-23A	BOLT - MACHINE, AIRCRAFT	
12	8	HRDWR	MS21083N6	NUT, SELF LOCKING, LOW HEIGHT	
13	8	HRDWR	NAS1149D0616K	WASHER, FLAT	
14	8	HRDWR	NAS1149D0663K	WASHER, FLAT	

AEROCET, INC. RESERVES THE RIGHT TO CANCEL, ADD OR CHANGE PARTS SHOWN IN THIS FIGURE WITHOUT NOTICE.	
	CUSTOMER PARTS LIST MODEL 1500 SPREADER BAR INSTALLATION
	FILE NO. 15-CPL-20010 0
	CAD MODEL

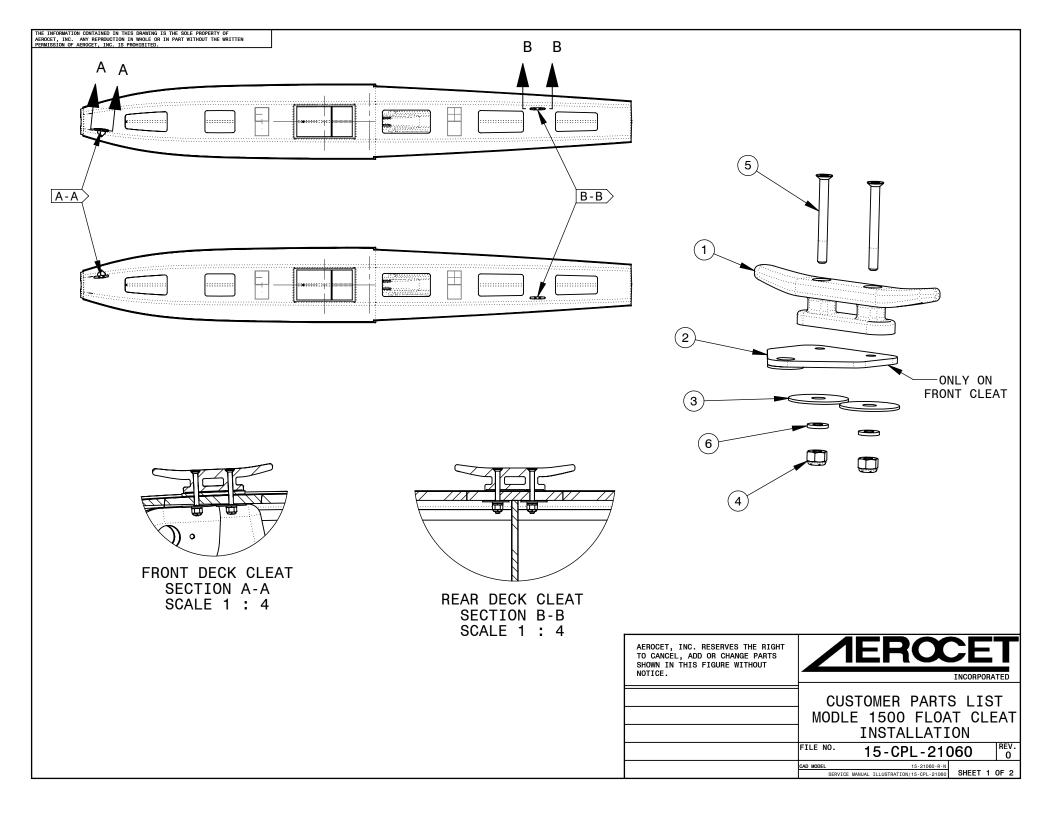


THE INFORMATION AEROCET, INC. PERMISSION OF A	ONTAINED IN ANY REPRDUCTIO EROCET, INC. 18	THIS DRAWING IS THE N IN WHOLE OR IN PA S PROHIBITED.	SOLE PROPERTY OF RT WITHOUT THE WRITTEN	
				T FOR 15-21007 CHINE STRIP INSTALLATION
ITEM NO.	QTY	TYPE	PART NUMBER	DESCRIPTION
1	1	ASSY	35-34050	FORWARD CHINE RUB STRIP
2	1	ASSY	35-34051	AFT CHINE RUB STRIP
				AEROCET, INC. RESERVES THE RIGHT TO CANCEL, ADD OR CHANGE PARTS SHOWN IN INTIS EIGHER WITHOUT
				CUSTOMER PARTS LIST
				STRIP INSTALLATION
				CAD MODEL 56-10170-DTL B-N SERVICE MANUAL ILLUSTRATION/15-CPL-21007 SHEET 2 OF 2



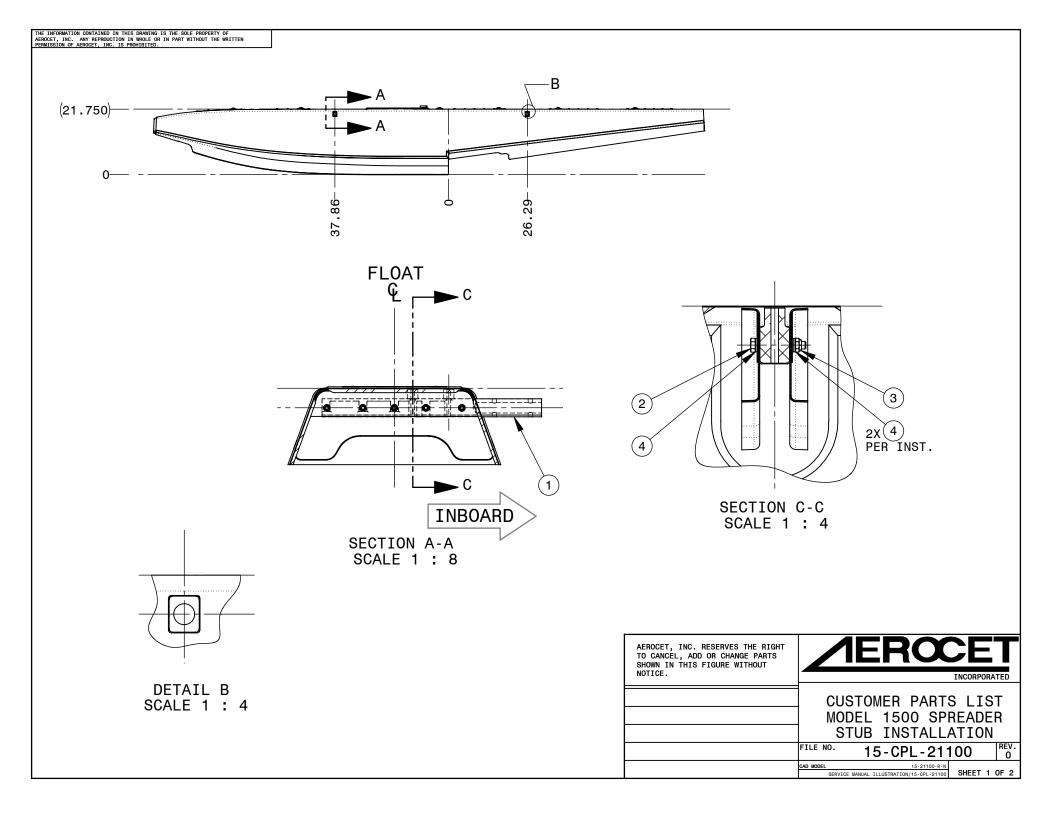


			PARTS LI	ST FOR 15-21040 BUMPER INSTALLATION		
TEM NO.	QTY	TYPE	PART NUMBER	DESCRIPTION		
1	4	HRDWR	10R X 3/4 TAS	SHT MTL SCREW, STAINLESS, TRUSS HEAD		
2	1	PART	15-21041	BUMPER		
3	1	HRDWR	4475	3M SCOTCH 4475 ADHESIVE		
					AEROCET, INC. RESERVES THE RIG TO CANCEL, ADD OR CHANGE PARTS SHOWN IN THIS FIGURE WITHOUT NOTICE.	
						CUSTOMER PARTS LIS MODEL 1500 FLOAT BUMPER INSTALLATIO



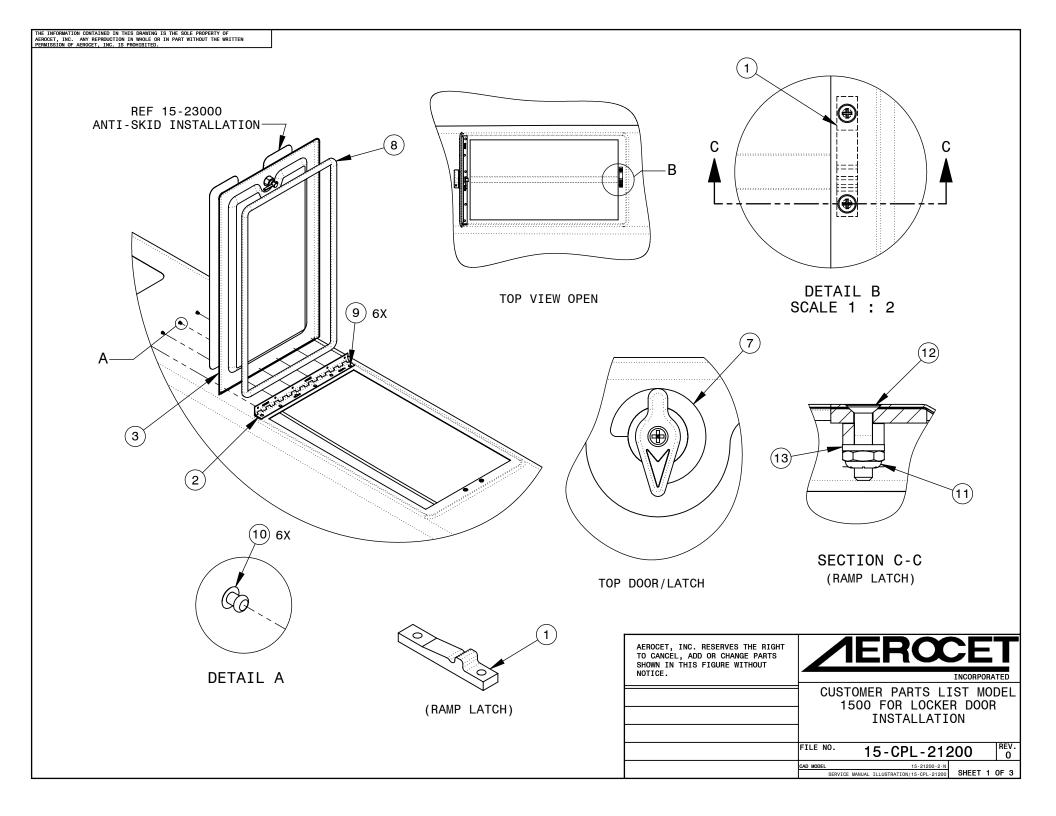
THE INFORMATION CONTAINED IN THIS DRAWIING IS THE SOLE PROPERTY OF AEROCET, INC. ANY REPRODUCTION IN WHOLE OR IN PART WITHOUT THE WRITTEN PERMISSION OF AEROCET, INC. IS PROVIDENTED.						
	PARTS LIST FOR 15-21060 CLEAT INSTALLATION					
ITEM NO.	QTY.	TYPE	PART NUMBER	DESCRIPTION		
1	2	PART	22-21061	DECK CLEAT		
2	1	ASSY	22-51060	WALKWIRE TAB ASSEMBLY		
3	2	PART	35-32251	FENDER WASHER		
4	4	HRDWR	MS21044C3	NUT, SELF-LOCKING, REGULAR HEIGHT, STAINLESS		
5	4	HRDWR	MS24694C71	MACHINE SCREW, FLAT COUNTERSUNK HEAD, 100°		
6	6	HRDWR	NAS1149C0363R	WASHER, FLAT, STAINLESS		

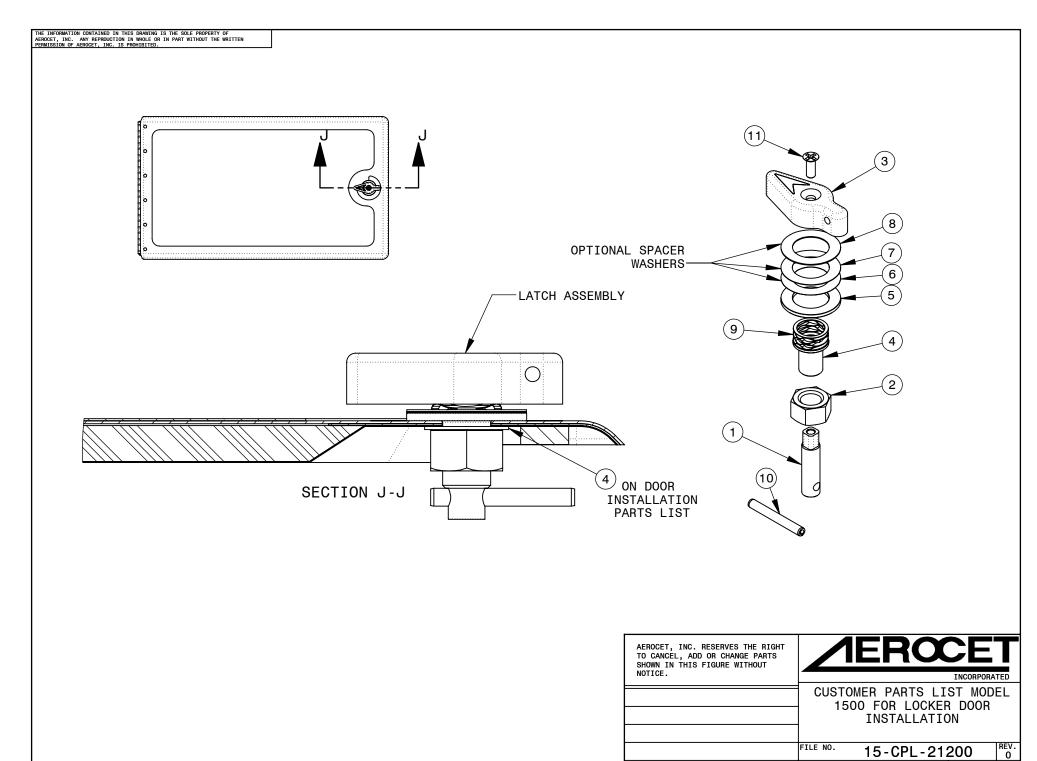
AEROCET, INC. RESERVES THE RIGHT TO CANCEL, ADD OR CHANGE PARTS SHOWN IN THIS FIGURE WITHOUT NOTICE.	
	CUSTOMER PARTS LIST MODLE 1500 FLOAT CLEAT INSTALLATION
	FILE NO. 15-CPL-21060 0
	CAD MODEL 15-21060-R-N SERVICE MANUAL ILLUSTRATION/15-CPL-21060 SHEET 2 OF 2



			FOR 15-21100 SPREADER STUB INSTALLATION
TEM NO. QTY.	TYPE	PART NUMBER	DESCRIPTION
1 2	PART	15-21102	SPREADER STUB
2 10	HRDWR	AN5-20A	BOLT - MACHINE, AIRCRAFT
3 10	HRDWR	MS21083N5	NUT, SELF-LOCKING, LOW HEIGHT
4 30	HRDWR	NAS1149D0563K	WASHER, FLAT

AEROCET, INC. RESERVES THE RIGHT TO CANCEL, ADD OR CHANGE PARTS SHOWN IN THIS FIGURE WITHOUT NOTICE.	
	CUSTOMER PARTS LIST MODEL 1500 SPREADER STUB INSTALLATION
	FILE NO. 15-CPL-21100 0
	CAD MODEL 15-21100-R-N SERVICE MANUAL ILLUSTRATION/15-CPL-21100 SHEET 2 OF 2

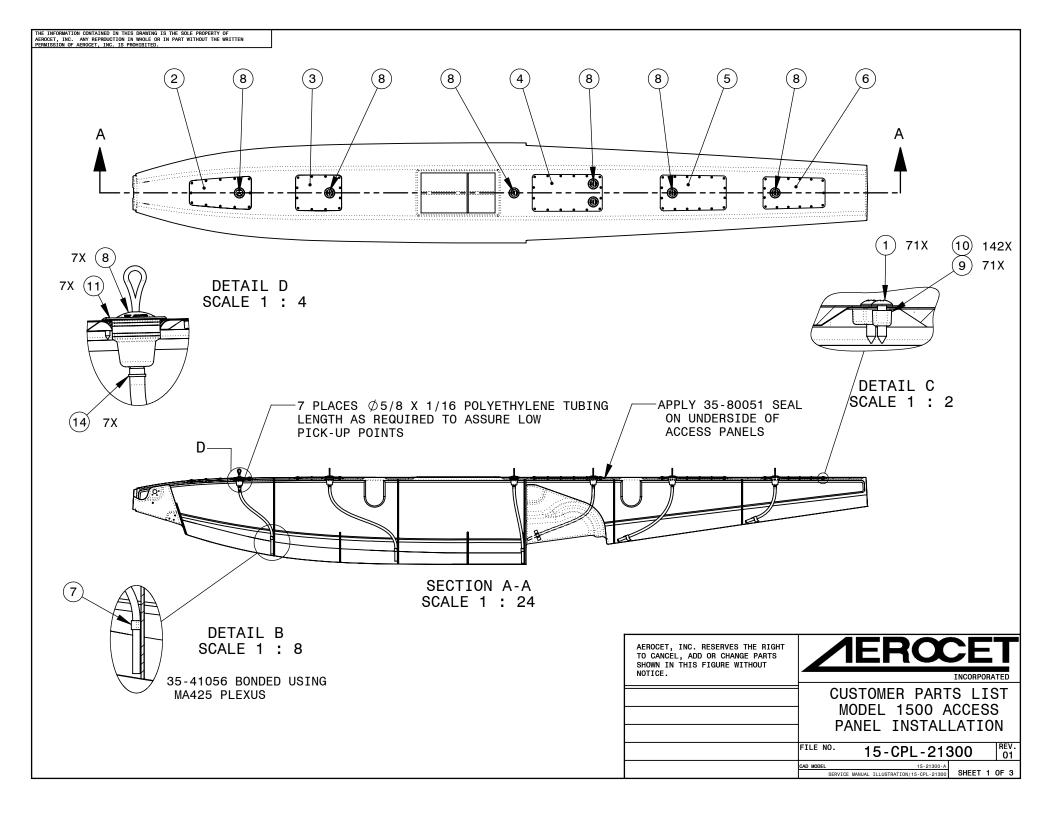


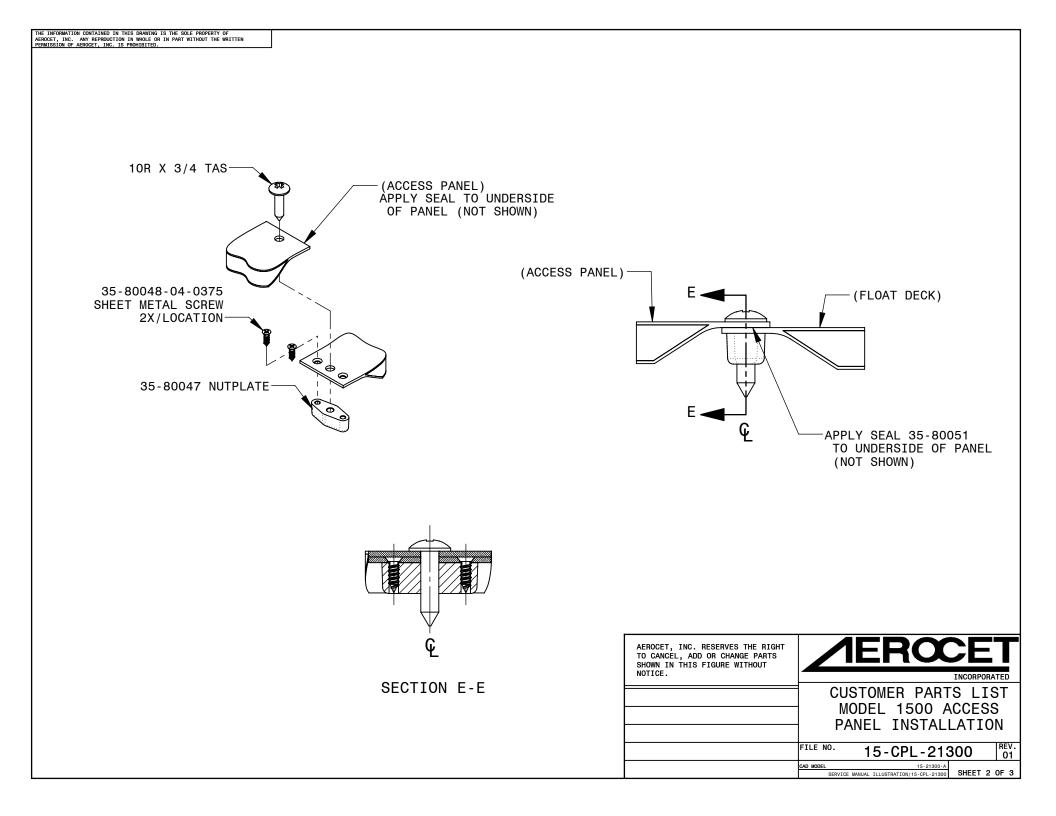


CAD MODEL 15-21200-2-N SERVICE MANUAL ILLUSTRATION/15-CPL-21200 SHEET 2 OF 3

ITTEM     QTY       ITTEM     QTY       1     1       2     1       3     1       4     1	Y. T I P	YPE		OR 35-80030 LATCH ASSEMBLY	
NO.     UT       1     1       2     1       3     1       4     1	I P				
1 1   2 1   3 1   4 1			PART NUMBER	DESCRIPTION	
3 1 4 1	I P	ART 1	0-10037 L	ATCH POST	
4 1		ART 3	5-80004 N	UT, HEX, NYLON, 1/2-20 THREAD	
-	P	ART 3	5-80028 L	АТСН КНОВ	
- 4	I P	ART 3	5-80034 L	ATCH BUSHING	
5   1	I P	ART 3	85-80038-070 V	ASHER, PLASTIC	
6 1	I P	ART 3	5-80038-C005 V	ASHER, SHIMMING, STAINLESS	
7 1	I P	ART 3	5-80038-C010 V	ASHER, SHIMMING, STAINLESS	
8 1	I P	ART 3	5-80038-C020 V	ASHER, SHIMMING, STAINLESS	
9 1	I P	ART 3	5-80039 8	PRING, COMPRESSION	
10 1	I HF	RDWR M	IS16562-240 S	PRING PIN	
11 <b>1</b>	l HF	RDWR M	IS24693-C272	ACHINE SCREW, COUNTERSUNK HEAD	
			PARTS LIS	FOR 15-21200 LOCKER DOOR INSTALLATION	
ITEM NO.	QTY.	TYPE	PART NUMBE	DESCRIPTION	
1	1	PART	10-10051	LATCH RAMP	
2	1	ASSY	/ 15-15202	HINGE ASSEMBLY, LOCKER DOOR	
3	1	PART	15-21205	LOCKER DOOR, FWD HINGING	
4	1	PART	15-22102	WASHER, FLAT, PLASTIC, Ø1/2	
6	1	ASSY	35-80030	LATCH ASSEMBLY	
7	1	PART	35-80031	PANEL LATCH POSITION PLACARD	
8	1	HDWR	35-80041	EPDM FOAM RUBBER SEAL	
9	6	HRDW	R MS20426AD4-5	RIVET, COUNTERSUNK (LENGTH A/R)	
10	6	HRDW	R MS20470AD4-5	RIVET, SOLID, UNIVERSAL HEAD (LENGTH A/R)	
11	2	HRDW	R MS21083C3	NUT, SELF-LOCKING, LOW HEIGHT, STAINLESS	
12	2	HRDW	R MS24694C54	MACHINE SCREW, FLAT COUNTERSUNK HEAD, 100 $^\circ$	
13	2	HRDWF	R NAS1149C0363F	WASHER, FLAT, STAINLESS	

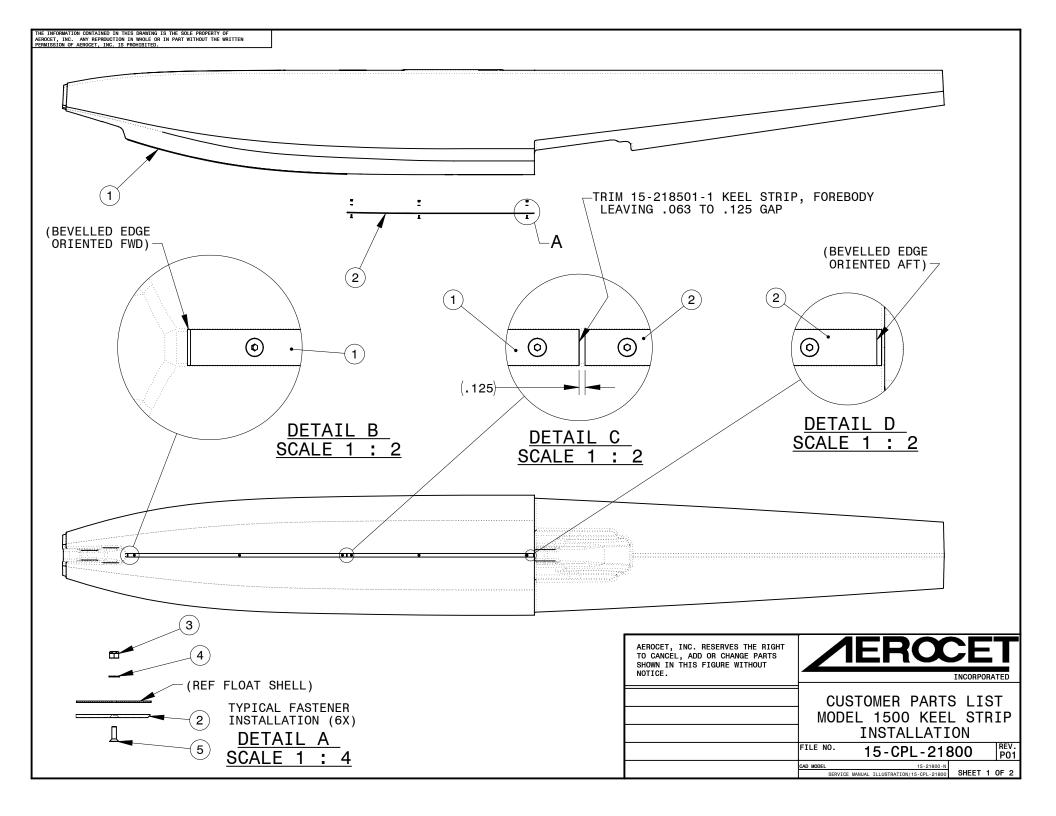
CAD MODEL 15-21200-2-N SERVICE MANUAL ILLUSTRATION/15-CPL-21200 SHEET 3 OF 3



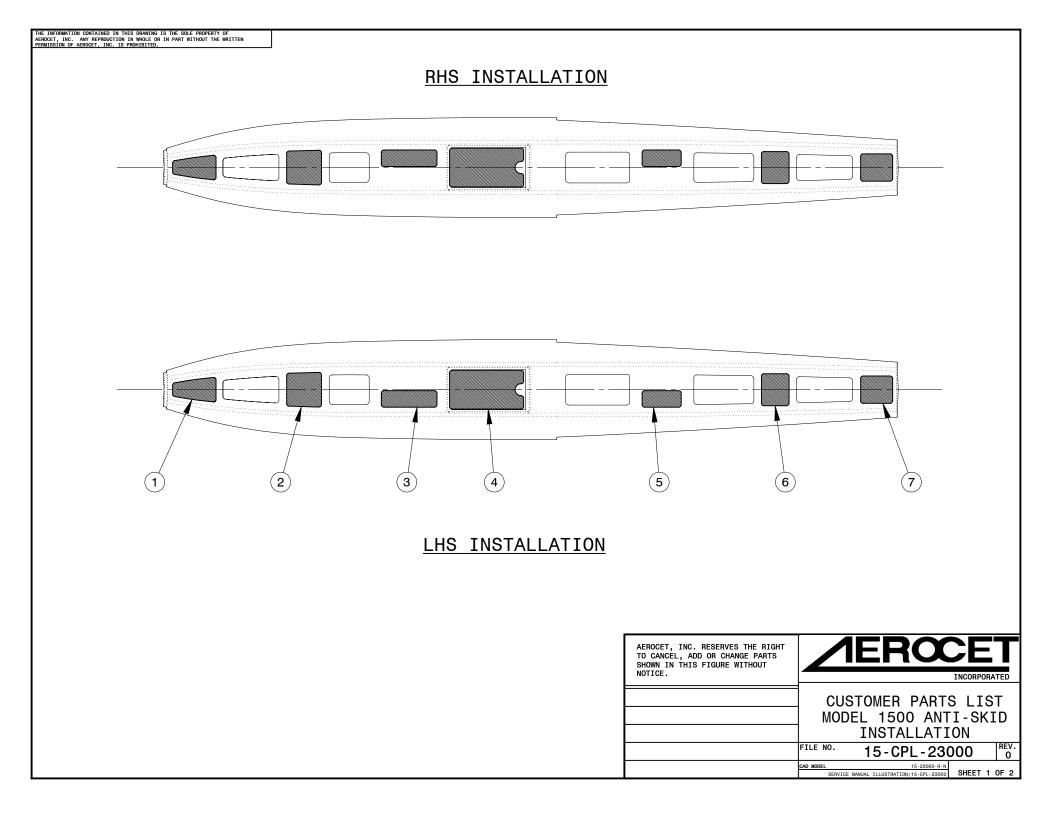


HE INFORMATION CONTAINED IN THIS DRAWING IS THE SOLE PROPERTY OF EROCET, INC. ANY REPRODUCTION IN WHOLE OR IN PART WITHOUT THE WRITTEN EMISSION OF AEROCET, INC. IS PROVIDENTED.							
PARTS LIST FOR 15-21300 ACCESS PANNEL INSTALLATION							
ITEM NO.	QTY.	TYPE	PART NUMBER	DESCRIPTION	ALTERNATES/COMMENTS		
1	71	HRDWR	10R X 3/4 TAS	SHT MTL SCREW, STAINLESS, TRUSS HEAD			
2	1	PART	15-21301	ACCESS PANEL			
3	1	PART	15-21302	ACCESS PANEL			
4	1	PART	15-21303	ACCESS PANEL			
5	1	PART	15-21304	ACCESS PANEL			
6	1	PART	15-21305	ACCESS PANEL			
7	7	PART	35-41056	TUBING GUIDE, CARBON FIBER			
8	7	PART	35-80027	PUMP OUT PLUG, AEROCET VERSION 2	OR LAKE & AIR P/N 2111R, OR LAKE & AIR P/N 2111		
9	71	PART	35-80047	NUTPLATE, FOR USE WITH #10 SHEET METAL SCREWS			
10	142	PART	35-80048-04-0375	SHEET METAL SCREW, UNDERCUT FLAT HEAD, TYPE A OR AB, STAINLESS			
11	7	PART	35-80049	PUMP OUT CUP, NYLON			
12	1	BULK	35-80051	SEAL, 1/2 X 1/8, EPDM FOAM, 230" EST. MIN LENGTH			
13	1	BULK	5/8 X 1/16	PUMP-OUT TUBING, LENGTH AS REQUIRED			
14	7	HRDWR	T18 R9 C2	CABLE TIE (MS3367-4-9)			

AEROCET, INC. RESERVES THE RIGHT TO CANCEL, ADD OR CHANGE PARTS SHOWN IN THIS FIGURE WITHOUT	
NOTICE.	INCORPORATED
	CUSTOMER PARTS LIST MODEL 1500 ACCESS PANEL INSTALLATION
	FILE NO. 15-CPL-21300 REV. 01
	CAD MODEL 15-21300-A SERVICE MANUAL ILLUSTRATION/15-CPL-21300 SHEET 3 OF 3

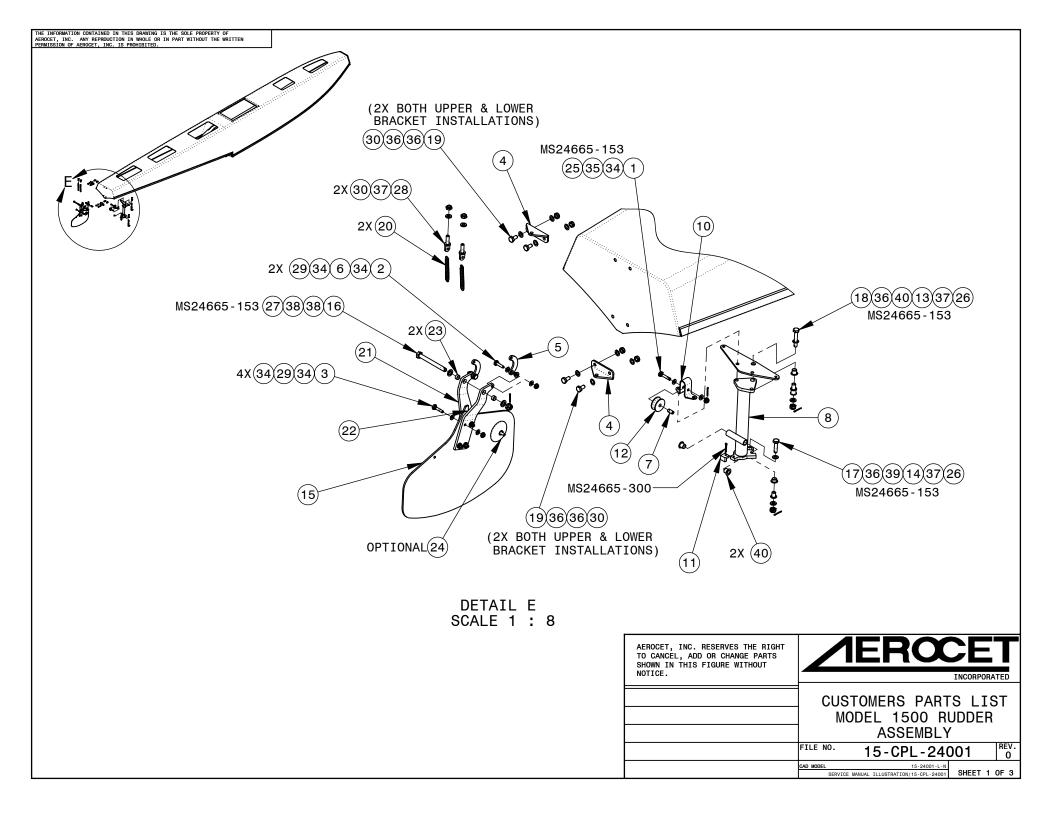


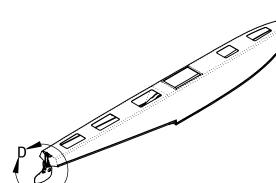
TEM NO.     OTY     TYPE     PART NUMBER     DESCRIPTION       1     1     PART 15-21801-1     KEEL STRIP, FOREBODY, BOW     19241       2     1     PART 15-21801-2     KEEL STRIP, FOREBODY, STEP     13     6       3     6     HRDWR     MS21044C3     NUT, SELF-LOCKING, REGULAR HEIGHT, STAINLESS       4     6     HRDWR     MS1149C0332R     WASHER, FLAT, STAINLESS       5     6     HRDWR     SCHCSCREW 0.19- 32X0.625×0.625*     (%0CKT HEAD CAP SCREW, 82 DEG. C-SINK, 300 SERIES SS OR 18-8 SS (#10-32 X 5/8)				PARTS LIST FO	OR 15-21800 KEEL STRIPS INSTALLATION	
21PART15-21801-2KEEL STRIP, FOREBODY, STEP36HRDWRMS21044C3NUT, SELF-LOCKING, REGULAR HEIGHT, STAINLESS46HRDWRNAS1149C0332RWASHER, FLAT, STAINLESS56HRDWRSCHCSCREW 0.19- 32x0.625x0.625-SOCKET HEAD CAP SCREW, 82 DEG. C-SINK, 300 SERIES SS OR 18-8 SS	TEM NO.	M NO. QTY TYPE PART NUMBER DESCRIPTION				
36HRDWRMS21044C3NUT, SELF-LOCKING, REGULAR HEIGHT, STAINLESS46HRDWRNAS1149C0332RWASHER, FLAT, STAINLESS56HRDWRSCHCSCREW 0.19- 32x0.625x0.625-SOCKET HEAD CAP SCREW, 82 DEG. C-SINK, 300 SERIES SS OR 18-8 SS	1	1	PART	15-21801-1	KEEL STRIP, FOREBODY, BOW	
46HRDWRNAS1149C0332RWASHER, FLAT, STAINLESS56HRDWRSCHCSCREW 0.19- 32x0.625x0.625-SOCKET HEAD CAP SCREW, 82 DEG. C-SINK, 300 SERIES SS OR 18-8 SS	2	1	PART	15-21801-2	KEEL STRIP, FOREBODY, STEP	
5 6 HRDWR SCHCSCREW 0.19- 32x0.625x0.625- (#10.22.X.5 (%))	3	6	HRDWR	MS21044C3	NUT, SELF-LOCKING, REGULAR HEIGHT, STAINLESS	
5 6 HRDWR 32x0.625x0.625- (#10.22 × 5(x)	4	6	HRDWR		WASHER, FLAT, STAINLESS	
	5	6	HRDWR	32x0.625x0.625-	SOCKET HEAD CAP SCREW, 82 DEG. C-SINK, 300 SERIES SS OR 18-8 SS (#10-32 X 5/8)	
					SHOWN IN THIS FIGURE WITHOUT	
NOTICE. INCORPOR					TO CANCEL, ADD OR CHANGE PARTS SHOWN IN THIS FIGURE WITHOUT NOTICE.	USTOMER PARTS LIS MODEL 1500 KEEL STR INSTALLATION

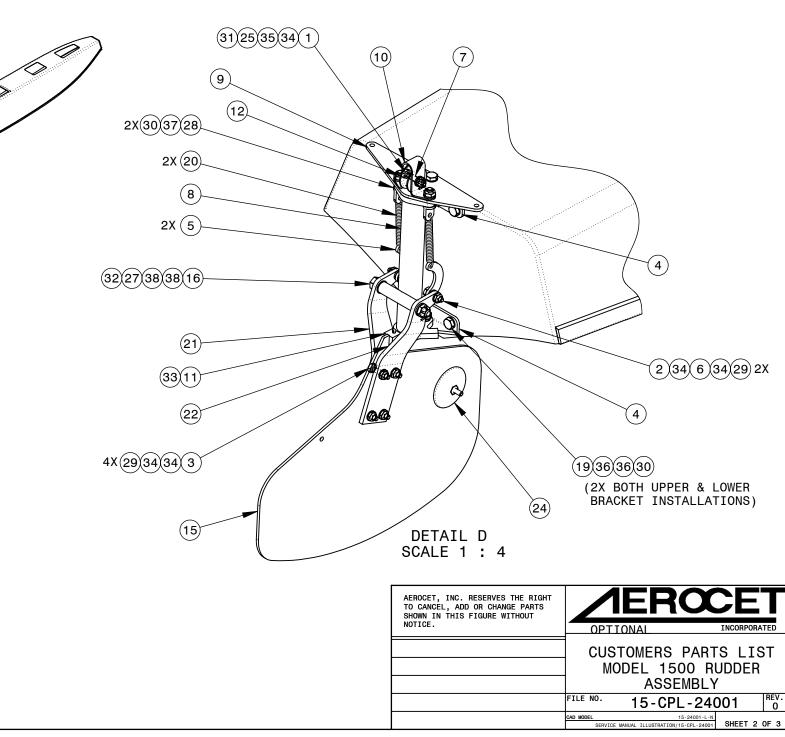


AEROCET, INC. ANY REPR	THE INFORMATION CONTAINED IN THIS DRAWING IS THE SOLE PROPERTY OF AEROCET, INC. ANY REPROLOCIION IN WHOLE OR IN PART WITHOUT THE WRITTEN PENNISSION OF AEROCET, INC. IS PROHIBITED.			
			PARTS	S LIST FOR 15-23000 ANTI-SKID INSTALLATION
ITEM NO.	QTY	TYPE	PART NUMBER	DESCRIPTION
1	1	PART	15-23001	ANTI-SKID 1, ADHESIVE TYPE
2	1	PART	15-23002	ANTI-SKID 2, AHDESIVE TYPE
3	1	PART	15-23003	ANTI-SKID 3, ADHESIVE TYPE
4	1	PART	15-23004	ANTI-SKID, LOCKER DOOR, ADHESIVE TYPE
5	1	PART	15-23005	ANTI-SKID 5, ADHESIVE TYPE
6	1	PART	15-23006	ANTI-SKID 6, ADHESIVE TYPE
7	1	PART	15-23007	ANTI-SKID 7, ADHESIVE TYPE

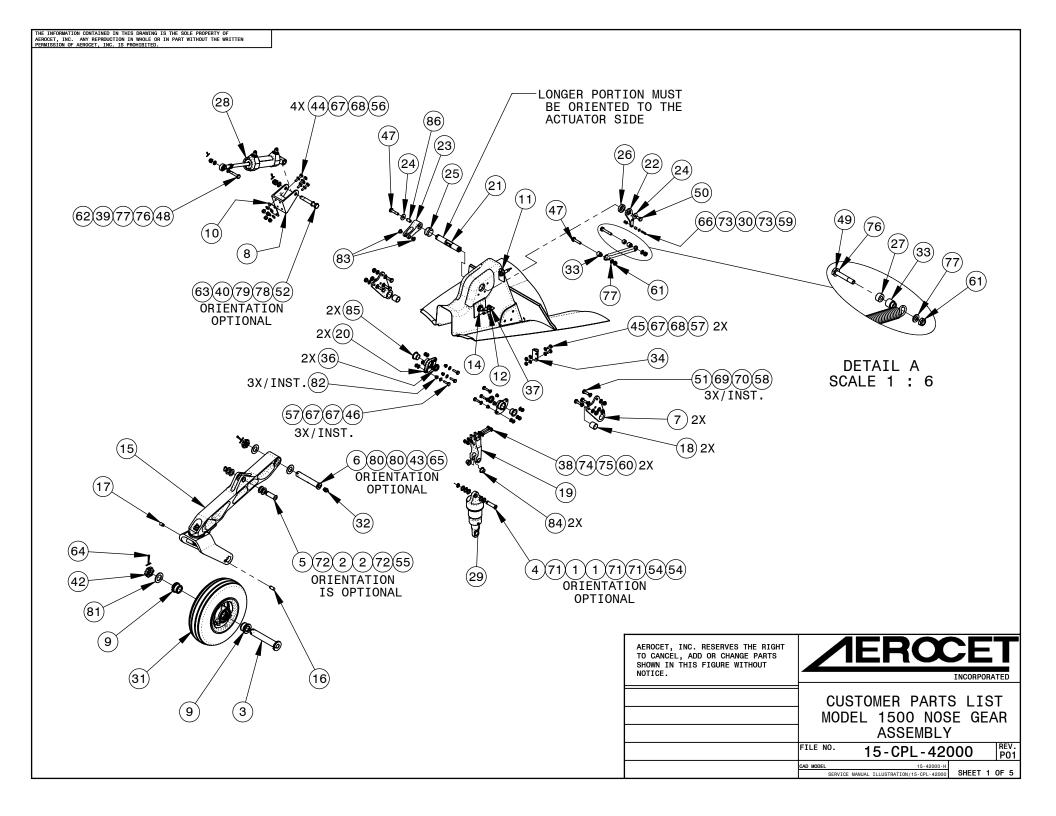
AEROCET, INC. RESERVES THE RIGHT TO CANCEL, ADD OR CHANGE PARTS SHOWN IN THIS FIGURE WITHOUT NOTICE.	
	CUSTOMER PARTS LIST MODEL 1500 ANTI-SKID INSTALLATION
	FILE NO. 15-CPL-23000 0
	CAD MODEL SERVICE MANUAL ILLUSTRATION/15-CPL-23000 SHEET 2 OF 2

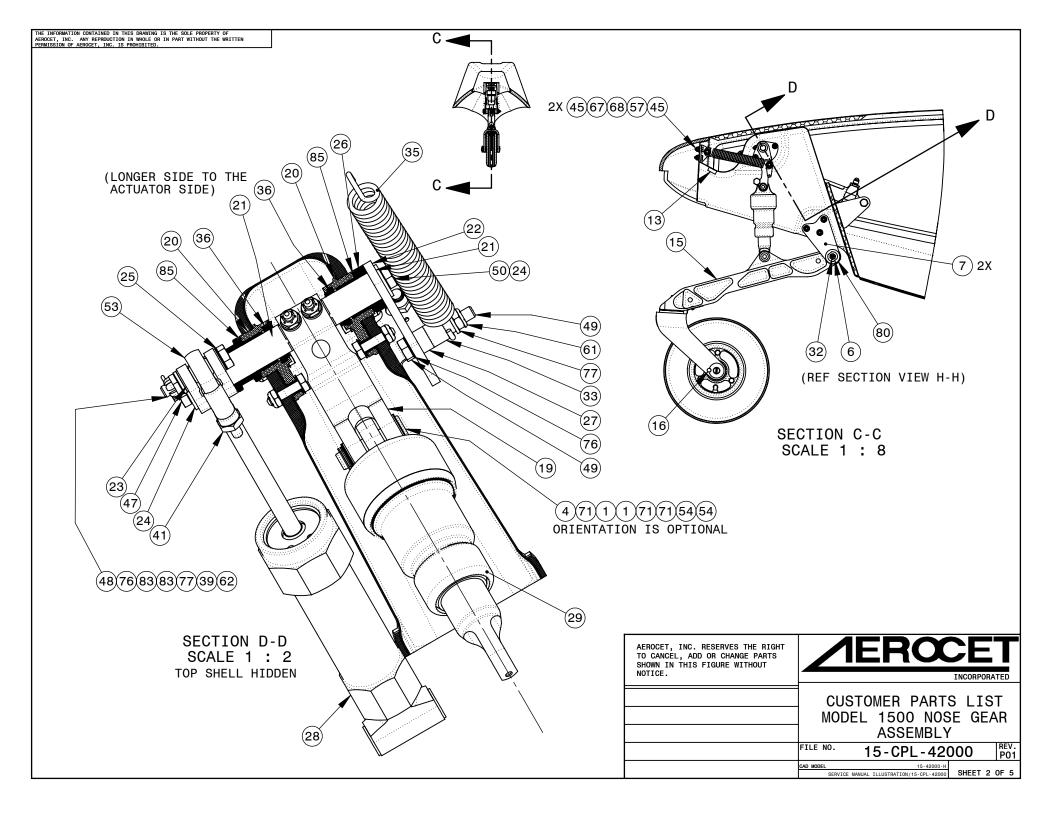






ITEM	ΔΤΥ		FOR 15-24001 WATER RUDDER ASSEMBLY	
NU.			DESCRIPTION	
1			BOLT - MACHINE, STAINLESS (PER AEROCET SPECIFICATION)	
2			BOLT - MACHINE, STAINLESS (PER AEROCET SPECIFICATION)	
3	4		BOLT - MACHINE, STAINLESS (PER AEROCET SPECIFICATION)	
4	2		TILLER ATTACH BRACKET, AEROCET 1500 SERIES FLOATS	
5	2		RUDDER LINK	
6	2		RUDDER LINK BUSHING, AEROCET 1500 SERIES FLOATS	
7	1		PULLEY BUSHING, TILLER ASSEMBLY	
8	1		TILLER POST ASSEMBLY, AEROCET 1500 SERIES FLOATS	
9	1		TILLER BAR	
10	1	PART 15-24015	PULLEY BRACKET, TILLER ASSEMBLY	
11	1	PART 15-24016	RUDDER STOP, TILLER ASSEMBLY	
12	1		PULLEY, TILLER ASSEMBLY	
13	1		TILLER BUSHING, UPPER, AEROCET 1500 SERIES FLOATS	
14	1	PART 15-24019	TILLER BUSHING, LOWER, AEROCET 1500 SERIES FLOATS	
15	1		RUDDER BLADE, MODEL 1500 SERIES FLOATS	
16	1	PART 22-24007	BOLT - MACHINE, STAINLESS	
17	1		BOLT - MACHINE, STAINLESS	
18	1	PART 22-24154-14	BOLT - MACHINE, STAINLESS	
19	4	PART 22-24154-4A	BOLT - MACHINE, STAINLESS	
20	2	PART 22-34023	WATER RUDDER RETRACT SPRING	
21	1	PART 22-34025-1	RUDDER YOKE, LHS, NO COUNTERSINKS	
22	1	PART 22-34025-2	RUDDER YOKE, RHS, NO COUNTERSINKS	
23	2	PART 22-34031	RUDDER YOKE BUSHING	
24	1	PART 56-10158	ZINC ANODE ASSEMBLY	
25	1	HRDWR AN310C3	NUT, PLAIN, CASTELLATED, AIRFRAME	
26	2	HRDWR AN310C4	NUT, CASTELLATED, STAINLESS	
27	1	HRDWR AN310C5	NUT, CASTELLATED, STAINLESS	
28	2	HRDWR AN43B-C6A	EYEBOLT	
29	6	HRDWR MS21083C3	NUT, SELF-LOCKING, LOW HEIGHT, STAINLESS	
30	6	HRDWR MS21083C4	NUT, SELF-LOCKING, LOW-HEIGHT, STAINLESS	
31	2	HRDWR MS24665-153	COTTER PIN	
32			COTTER PIN	
33	1	HRDWR MS24665-300	COTTER PIN	
34			WASHER, FLAT, STAINLESS	AEROCET, INC. RESERVES THE RIGHT TO CANCEL, ADD OR CHANGE PARTS
35	1	HRDWR NAS1149C0363R	WASHER, FLAT, STAINLESS	TO CANCÉL, ADD OR CHANGE PARTS SHOWN IN THIS FIGURE WITHOUT
36			WASHER, FLAT, STAINLESS	NOTICE.
37	4	HRDWR NAS1149C0463R	WASHER, FLAT, STAINLESS	CUSTOMERS PARTS
38			WASHER, FLAT, STAINLESS	MODEL 1500 RU
39			PLAIN BEARING, FLANGED (iglide P/N)	ASSEMBLY
40	3	HRDWR TFI-0506-06	PLAIN BEARING, FLANGED (iglide P/N)	FILE NO. 15-CPL-240





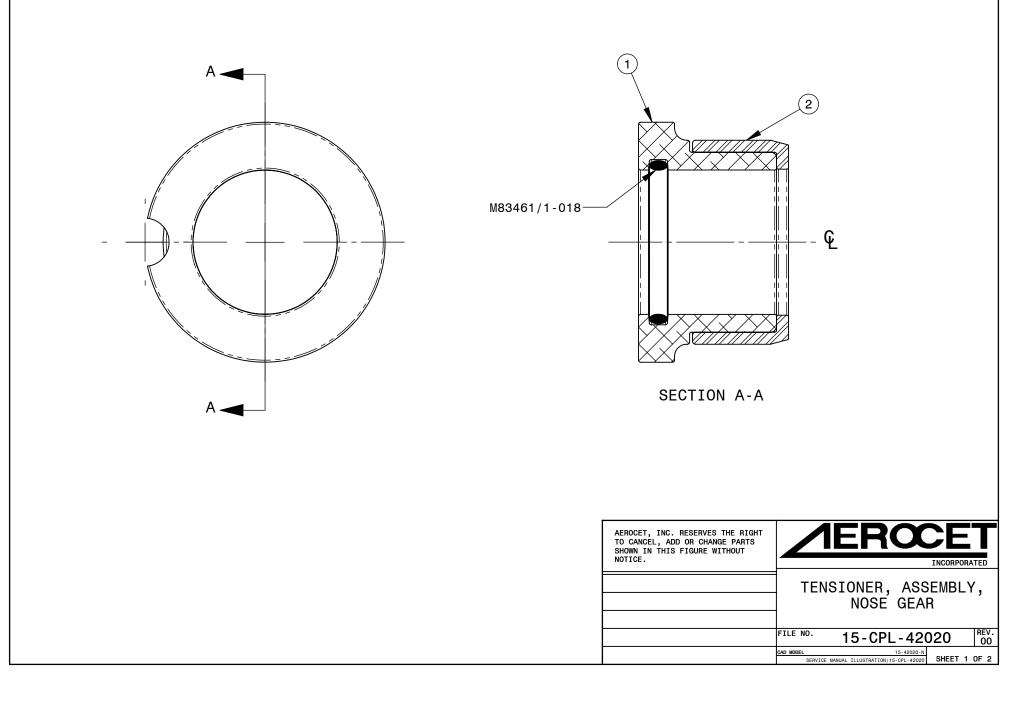
THE INFORM	MATION CONT INC. ANY R N OF AFROCE	TAINED IN THIS REPRDUCTION IN	S DRAWING IS THE SOLE PROPERTY OF N WHOLE OR IN PART WITHOUT THE WRI ROHIBITED.	ITTEN	
				FOR 15-42000 NOSE GEAR ASSEMBLY	
ITEM NO.	QTY.	TYPE	PART NUMBER	DESCRIPTION	
1	2		15-22101	WASHER, FLAT, PLASTIC, Ø3/8	
2	2	PART	15-22102	WASHER, FLAT, PLASTIC, Ø1/2	
3	1	PART	15-42011	AXLE	
4	1	PART	15-42012	PIN, NOSE GEAR	
5	1	PART	15-42013	PIN, NOSE GEAR	
6	1	PART	15-42016	REAR PIN, NOSE GEAR LOWER ASSEMBLY	
7	2	PART	15-42017	ATTACHMENT BRACKET, GEAR ARM, NOSE GEAR	
8	1	PART	15-42019	ACTUATOR MOUNT, NOSE GEAR	
9	2	ASSY	15-42020	TENSIONER ASSEMBLY, NOSE GEAR	
10	1	PART	15-42021	BACKING, ACTUATOR MOUNT, NOSE GEAR	
11	1	PART	15-42024	BRACKET, NOSE GEAR SENSOR MOUNTING, UP	
12	1	PART	15-42025	BRACKET, NOSE GEAR SENSOR MOUNTING, DOWN	
13	1	PART	15-42033	URETHANE BLOCK, NOSE GEAR RETRACT	
14	2	PART	15-42036	Ø5/16" WASHER, FLAT, LARGE OD, STAINLESS	
15	1	ASSY	15-42100	LOWER NOSE LANDING GEAR ASSEMBLY	
16	1	PART	15-42102-1	LOCKPIN, AXLE SIDE, LOWER NOSE GEAR	
17	1	PART	15-42102-2	LOCKPIN, NUT SIDE, LOWER NOSE GEAR	
18	2	PART	15-42124	PLAIN BEARING, NOSE GEAR	
19	1	PART	15-42201	GEAR LINK, NOSE GEAR	
20	2	PART	15-42202	TORQUE TUBE MOUNT, UPPER NOSE GEAR	
21	1	PART	15-42203	TORQUE TUBE, UPPER NOSE GEAR	
22	1	PART	15-42204	EXTENSION SPRING LINK, UPPER NOSE GEAR	
23	1	PART	15-42206	ACTUATOR LINK, UPPER NOSE GEAR	
24	2	PART	15-42207	WASHER, FLAT, UPPER NOSE GEAR	
25	1	PART	15-42208	SPACER, UPPER NOSE GEAR, ACTUATOR SIDE	
26	1	PART	15-42209	SPACER, UPPER NOSE GEAR, SPRING SIDE	
27	1	PART	15-42210	SPACER, UPPER NOSE GEAR, SPRING ATTACHMENT	
28	1	ASSY	15-42300	ACTUATOR CYLINDER, NOSE GEAR	
29	1	PART	15-42400	OLEO ASSEMBLY, NOSE GEAR	
30	1	PART	15-45028	MAGNET, RING STYLE	
31	1	ASSY	15-51040	2.0" X 4.0" WHEEL ASSEMBLY (2.80/2.50 - 4)	
32	1	PART	35-80003	STRAIGHT GREASE FITTING, 1/8-27 PTF THREADS	AEROCET, INC. RESERVES THE RIGHT TO CANCEL, ADD OR CHANGE PARTS SHOWN IN THIS ETCHOR WITHOUT
33	2	PART	35A-45035	SPRING BUSHING	
34	1	PART	35A-45036	LOWER SPRING BRACKET, RHS	INCORPORATED
35	1	PART	35A-45095	EXTENSION SPRING	CUSTOMER PARTS LIST
36	2	HRDWR	4615-SHD-00625	ROD WIPER SEAL, PARKER P/N	MODEL 1500 NOSE GEAR
37	2	HRDWR	59060-1-T-03-A	PROXIMITY SENSOR, MAGNETIC REED, STAINLESS STEEL	ASSEMBLY
38	2	HRDWR	AN3 - 12A	BOLT - MACHINE, AIRCRAFT	FILE NO. 15-CPL-42000
					CAD MODEL 15-42000-H SERVICE MANUAL ILLUSTRATION/15-OPL-42000 SHEET 3 OF

THE INFORM AEROCET, I PERMISSION	MATION CONT INC. ANY F N OF AEROCE	TAINED IN THI REPRDUCTION IN ET. INC. IS PR	S DRAWING IS THE SOLE PROPERTY OF N WHOLE OR IN PART WITHOUT THE WR NOHIBITED.	ITTEN		
			PARTS LIST	FOR 15-42000 NOSE GEAR ASSEMBLY		
ITEM NO.	QTY.	TYPE	PART NUMBER	DESCRIPTION		
39			AN310-4	NUT, CASTELLATED		
40	1		AN310-6	NUT, CASTELLATED		
41	1	HRDWR	AN316-5R	JAM NUT, RIGHT HAND THREADS		
42	1	HRDWR	AN320-12	NUT, PLAIN, CASTELLATED, SHEAR		
43	1	HRDWR	AN320C10	NUT, PLAIN, CASTELLATED, SHEAR		
44	1	HRDWR	AN3C10A	BOLT - MACHINE, AIRCRAFT, STAINLESS		
45	2		AN3C4A	BOLT - MACHINE, AIRCRAFT, STAINLESS		
46	6		AN3C6A	BOLT - MACHINE, AIRCRAFT, STAINLESS		
47	2		AN4 - 11A	BOLT - MACHINE, AIRCRAFT		
48	1		AN4 - 13	BOLT - MACHINE, AIRCRAFT		
49	1		AN4 - 14A	BOLT - MACHINE, AIRCRAFT		
50	1		AN4 - 4A	BOLT - MACHINE, AIRCRAFT		
51	6	HRDWR	AN4CXXX	BOLT - MACHINE, AIRCRAFT, STAINLESS		
52	1		AN6-24	BOLT - MACHINE, AIRCRAFT		
53	1		M81935/2-04	ROD END, FEMALE		
54	2	HRDWR	MS16624-4037	RETAINING RING, EXTERNAL		
55	1	HRDWR	MS16624-4050	RETAINING RING, EXTERNAL		
56	4	HRDWR	MS21044C3	NUT, SELF-LOCKING, REGULAR HEIGHT, STAINLESS		
57	8	HRDWR	MS21083C3	NUT, SELF-LOCKING, LOW HEIGHT, STAINLESS		
58	6	HRDWR	MS21083C4	NUT, SELF-LOCKING, LOW-HEIGHT, STAINLESS		
59	1	HRDWR	MS21083N04	NUT, SELF-LOCKING, LOW-HEIGHT		
60	2	HRDWR	MS21083N3	NUT, SELF-LOCKING, LOW-HEIGHT		
61	2	HRDWR	MS21083N4	NUT, SELF-LOCKING, LOW HEIGHT		
62	1	HRDWR	MS24665-153	COTTER PIN		
63	1	HRDWR	MS24665-300	COTTER PIN		
64	1	HRDWR	MS24665-362	COTTER PIN		
65	1	HRDWR	MS24665-377	COTTER PIN		
66	1	HRDWR	MS35275-218	MACHINE SCREW, DRILLED PHILLISTER HEAD		
67	18	HRDWR	NAS1149C0316R	WASHER, FLAT, STAINLESS		
68	6	HRDWR	NAS1149C0363R	WASHER, FLAT, STAINLESS		
69	6			WASHER, FLAT, STAINLESS		
70	6	HRDWR	NAS1149C0463R	WASHER, FLAT, STAINLESS	AEROCET, INC. RESERVES THE RIGHT TO CANCEL, ADD OR CHANGE PARTS	
71	3	HRDWR	NAS1149C0616R	WASHER, FLAT, STAINLESS	SHOWN IN THIS FIGURE WITHOUT NOTICE.	
72	2	HRDWR	NAS1149C0863R	WASHER, FLAT, STAINLESS		INCORPORATED
73	2	HRDWR	NAS1149CN432R	WASHER, FLAT, STAINLESS		CUSTOMER PARTS LIST
74	2	HRDWR	NAS1149D0316K	WASHER, FLAT		MODEL 1500 NOSE GEAR
75	2	HRDWR	NAS1149D0363K	WASHER, FLAT		ASSEMBLY
76	3	HRDWR	NAS1149D0416K	WASHER, FLAT		FILE NO. 15-CPL-42000
						CAD MODEL 15-42000-H SERVICE MANUAL ILLUSTRATION/15-CPL-42000 SHEET 4 OF 5

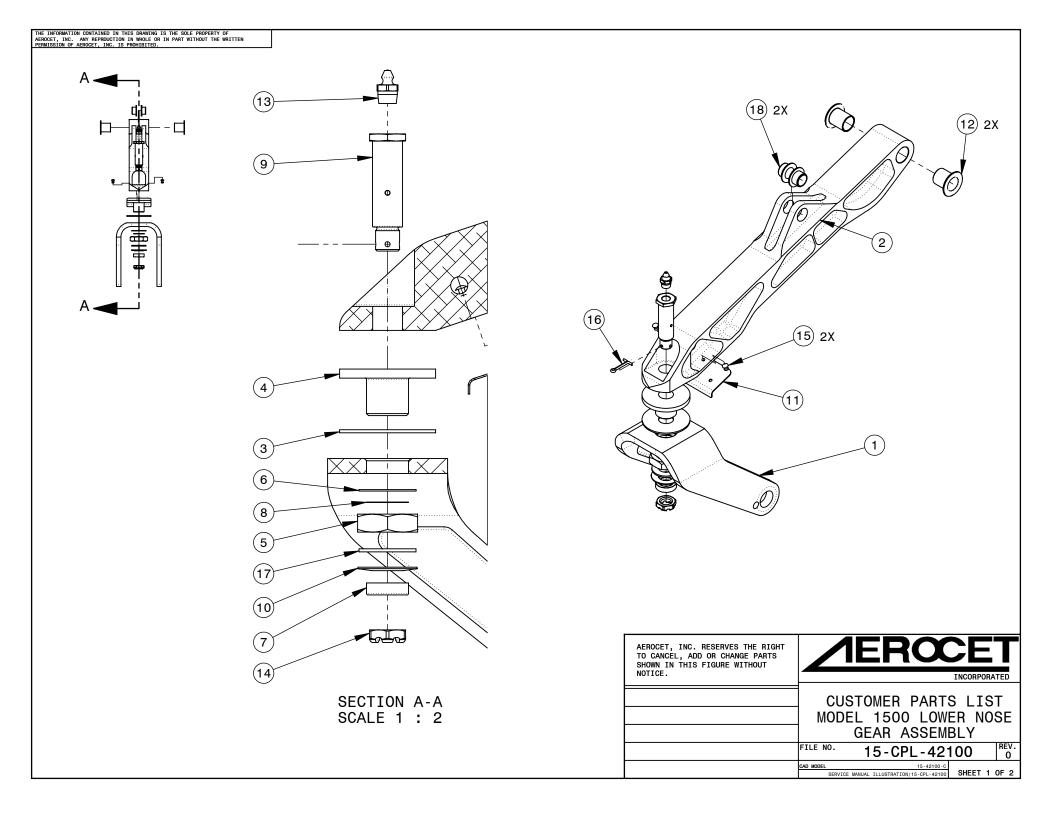
AEROCET,	HE INFORMATION CONTAINED IN THIS DRAWING IS THE SOLE PROPERTY OF EROCET, INC. ANY REPROUCTION IN WHOLE OR IN PART WITHOUT THE WRITTEN RUISSION OF AEROCET, INC. IS PROVIDENTED.							
ITEM NO.	QTY.	TYPE	PART NUMBER	DESCRIPTION				
77	3	HRDWR	NAS1149D0463K	WASHER, FLAT				
78	1	HRDWR	NAS1149D0616K	WASHER, FLAT				
79	1	HRDWR	NAS1149D0663K	WASHER, FLAT				
80	2	HRDWR	NAS1149D1063K	WASHER, FLAT				
81	1	HRDWR	NAS1149D1290K	WASHER, FLAT				
82	6	HRDWR	TFI-0304-04	PLAIN BEARING, FLANGED (iglide P/N)				
83	2	HRDWR	TFI-0405-04	PLAIN BEARING, FLANGED (iglide P/N)				
84	2	HRDWR	TFI-0607-06	PLAIN BEARING, FLANGED (iglide P/N)				
85	2	HRDWR	TFI-1011-08	PLAIN BEARING, FLANGED (iglide P/N)				
86	1	HRDWR	TSI-0405-08	IGLIDE T500, PLAIN BEARING (iglide P/N)				

AEROCET, INC. RESERVES THE RIGHT TO CANCEL, ADD OR CHANGE PARTS SHOWN IN THIS FIGURE WITHOUT NOTICE.		INCORPORATED		
	CUSTOMER PARTS LIST MODEL 1500 NOSE GEAR ASSEMBLY			
	FILE NO. 15-CPL-42000 PO1			
	CAD MODEL 15-42000-H SERVICE MANUAL ILLUSTRATION/15-CPL-42000	SHEET 5 OF 5		

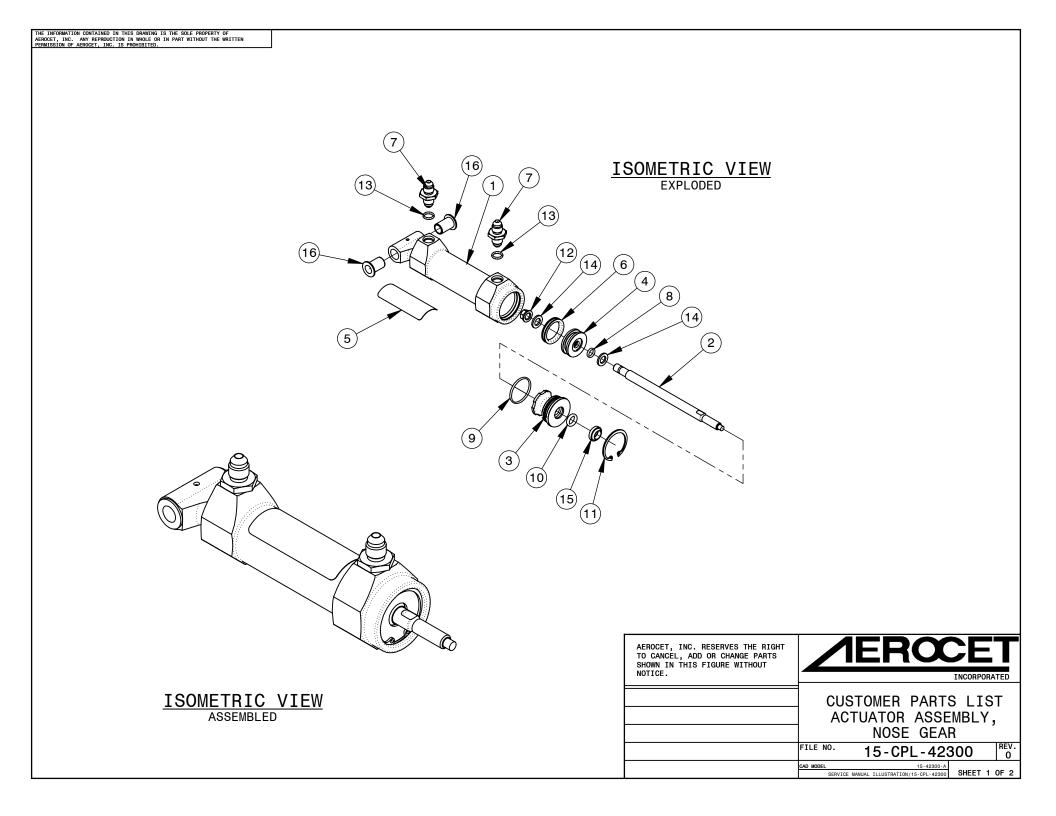
## **Experimental Only**



THE INFORMATION CONTAINE AEROCET, INC. ANY REPRD PERMISSION OF AEROCET, I	D IN THIS DRAWING IS UCTION IN WHOLE OR IN NC. IS PROHIBITED.	THE SOLE PROPERTY OF I PART WITHOUT THE WR	ITTEN	
ITEM NO.	Default /QTY	TYPE	PART NUMBER	DESCRIPTION
1	1	PART	15-42014	TENSIONER BUSHING, NOSE GEAR
2	1	PART	15-42015	TENSIONER SLEEVE, STAINLESS, NOSE GEAR
3	1	HRDWR	M83461/1-018	NITRILE O-RING
				Experimental Only
				AEROCET, INC. RESERVES THE RIGHT TO CANCEL, ADD OR CHANGE PARTS SHOWN IN THIS FIGURE WITHOUT NOTICE.
				TENSIONER, ASSEMBLY, NOSE GEAR
				FILE NO.     15 - CPL - 42020     REV 00       CAD MODEL     15-42020-N     SHEET 2 OF 2

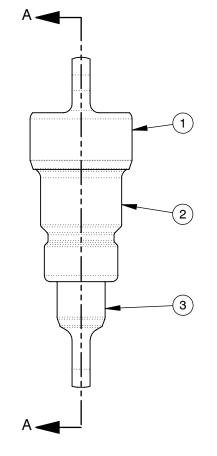


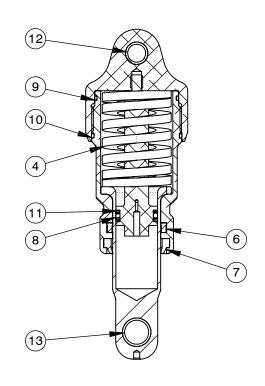
THE INFORMATION CONTAINED AEROCET, INC. ANY REPROL PERMISSION OF AEROCET, IN	) IN THIS DRAWING IS ICTION IN WHOLE OR I C. IS PROHIBITED.	S THE SOLE PROPERTY OF IN PART WITHOUT THE WF	RITTEN			_
				DR 15-42100 LOWER NOSE GEAR ASSEMBLY		
ITEM NO.	QTY.	TYPE	PART NUMBER	DESCRIPTION		_
1	1	PART	15-42101	NOSE GEAR YOKE		
2	1	PART	15-42104	GEAR ARM, LOWER NOSE LANDING GEAR		
3	1	PART	15-42106	BEARING PLATE, LOWER NOSE GEAR		
4	1	PART	15-42109	BUSHING, NOSE FORK		
5	1	PART	15-42110	NUT, BUSHING		
6	1	PART	15-42111	WASHER, SPACING		
7	1	PART	15-42112	THRUST WASHER		
8	1	PART	15-42113	WASHER, SHIM		
9	1	PART	15-42114	PIVOT PIN, LOWER NOSE GEAR		
10	1	PART	15-42115	DISC SPRING, 5/8" SHAFT		
11	1	PART	15-42121	DEFLECTOR, LOWER NOSE GEAR	-	
12	2	PART	15-42122	PLAIN BEARING, FLANGED, NOSE GEAR		
13	1	PART	35-80003	STRAIGHT GREASE FITTING, 1/8-27 PTF THREADS		
14	1	HRDWR	MS17826-8	NUT, SELF-LOCKING, CASTELLATED, NON-METALLIC	C INSERT	
15	2	HRDWR	MS20470AD4-5	RIVET, SOLID, UNIVERSAL HEAD (LENGTH A/R)		
16	1	HRDWR	MS24665-304	COTTER PIN		
17	1	HRDWR	NAS1149C1063R	WASHER, FLAT		
18	2	HRDWR	TFI-0809-06	PLAIN BEARING, FLANGED (iglide P/N)		
				TC SH	VEROCET, INC. RESERVES THE RIGHT TO CANCEL, ADD OR CHANGE PARTS SHOWN IN THIS FIGURE WITHOUT NOTICE.	CUSTOMER PARTS LIST MODEL 1500 LOWER NOSE GEAR ASSEMBLY
						FILE NO. 15-CPL-42100
						CAD MODEL 15-42100-C SERVICE MANUAL ILLUSTRATION/15-CPL-42100 SHEET 2 OF 2



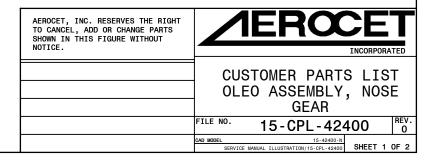
			PARTS LIST F	OR 15-42300 ACTUATOR ASSEMBLY, NOSE GEAR
ITEM NO.	QTY.	TYPE	PART NUMBER	DESCRIPTION
1	1	PART	15-42306	ACTUATOR CYLINDER, NOSE GEAR
2	1	PART	15-42360	ACTUATOR ROD, NOSE GEAR ASSEMBLY
3	1	PART	15-45409	CYLINDER HEAD, NOSE & MAIN GEAR ACTUATOR
4	1	PART	35A-45407	PISTON, MAIN GEAR ACTUATOR
5	1	PART	35A-45412	CAUTION PLACARD, HYDRAULIC ACTUATOR
6	1	HRDWR	4115B001TP013	PISTON T-SEAL (PARKER P/N)
7	2	HRDWR	AS5174D0404	UNION, FLARED TUBE (AN815-4D, OBS.)
8	1	HRDWR	M83461/1-011	0-RING (ALT. USE MS28775-011)
9	1	HRDWR	M83461/1-023	0-RING (ALT. USE MS28775-023)
10	1	HRDWR	M83461/1-110	0-RING (ALT. P/N USE MS28775-110)
11	1	HRDWR	MS16625-1131	RETAINING RING, INTERNAL, BASIC
12	1	HRDWR	MS21042-5	NUT, SELF-LOCKING
13	2	HRDWR	MS28778-4	O-RING, STRAIGHT THREAD TUBE FITTING BOSS
14	2	HRDWR	NAS1149F0563P	WASHER, FLAT
15	1	HRDWR	P4615A90 375SHD	WIPER RING, PARKER P/N, MOLYTHANE MATERIAL
16	2	HRDWR	TFI-0607-12	PLAIN BEARING, FLANGED (iglide P/N)

AEROCET, INC. RESERVES THE RIGHT TO CANCEL, ADD OR CHANGE PARTS SHOWN IN THIS FIGURE WITHOUT NOTICE.		ED
	CUSTOMER PARTS LIST ACTUATOR ASSEMBLY, NOSE GEAR	
	FILE NO. 15-CPL-42300	REV. O
	CAD MODEL 15-42300-A SERVICE MANUAL ILLUSTRATION/15-CPL-42300 SHEET 2 OF	F 2



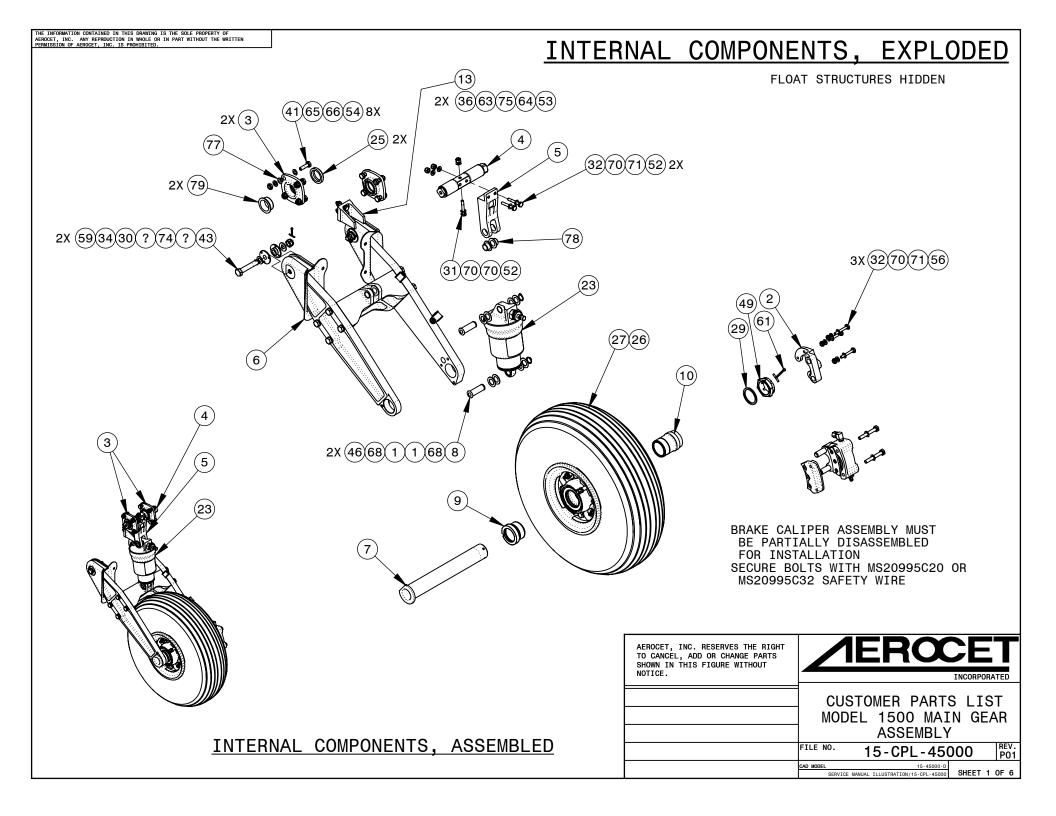


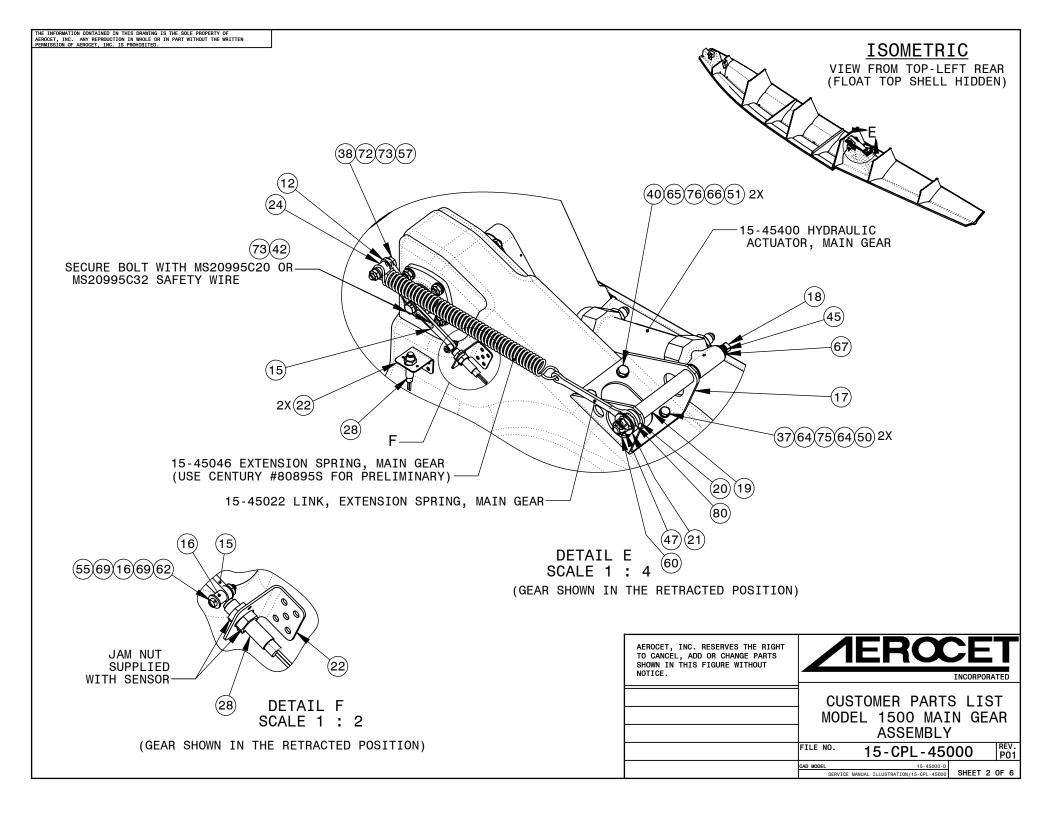
SECTION A-A SCALE 1 : 2

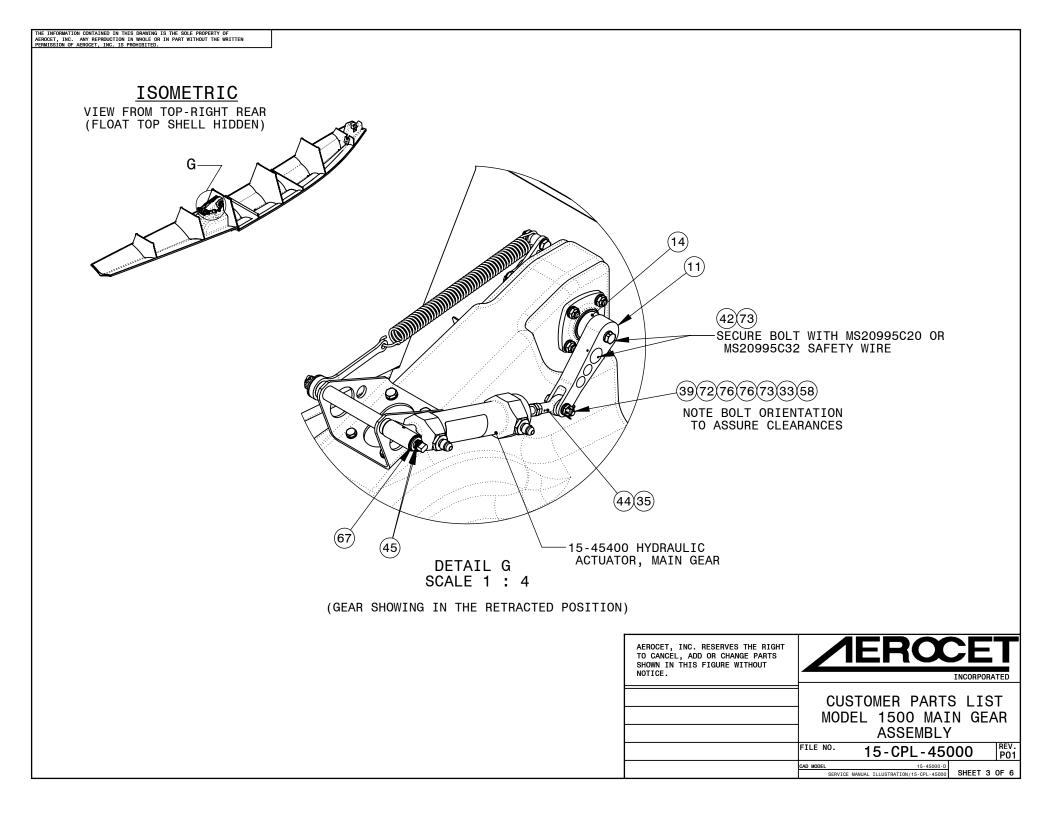


THE INFORMATION CONTAINED AEROCET, INC. ANY REPROL PERMISSION OF AEROCET, IN	JCTION IN WHOLE OR		TTEN	
			PARTS LIST FO	R 15-42400 OLEO ASSEMBLY, NOSE GEAR
ITEM NO.	QTY	TYPE	PART NUMBER	DESCRIPTION
1	1	PART	15-42401	TOP CAP, NOSE GEAR OLEO
2	1	PART	15-42402	CYLINDER, NOSE GEAR OLEO
3	1	PART	15-42403	PISTON, NOSE GEAR OLEO
4	1	PART	15-42404	SPRING, NOSE GEAR OLEO
5	1	PART	15-42405	METERING SPINDLE, NOSE GEAR OLEO
6	1	HRDWR	4615-12501000- 187B	POLYPAK SEAL, TYPE B, PARKER PN
7	1	HRDWR	4615-SHD-01000	ROD WIPER SEAL, PARKER P/N
8	1	HRDWR	M83461-1-115	0-RING (ALT. USE MS28775-115)
9	1	HRDWR	M83461/1-030	0-RING (ALT. USE MS28775-030)
10	1	HRDWR	M83461/1-031	0-RING (ALT. USE MS28775-031)
11	2	HRDWR	MS28782-13	BACKING RING
12	1	HRDWR	TSI-0607-06	IGLIDE T500, PLAIN BEARING (iglide P/N)
13	1	HRDWR	TSI-0809-06	IGLIDE T500, PLAIN BEARING (iglide P/N)

AEROCET, INC. RESERVES THE RIGHT TO CANCEL, ADD OR CHANGE PARTS SHOWN IN THIS FIGURE WITHOUT NOTICE.	
	CUSTOMER PARTS LIST OLEO ASSEMBLY, NOSE GEAR
	FILE NO. 15-CPL-42400 0
	CAD MODEL 15-42400-N SERVICE MANUAL TILUSTRATION/15-CPI-42400 SHEET 2 OF 2







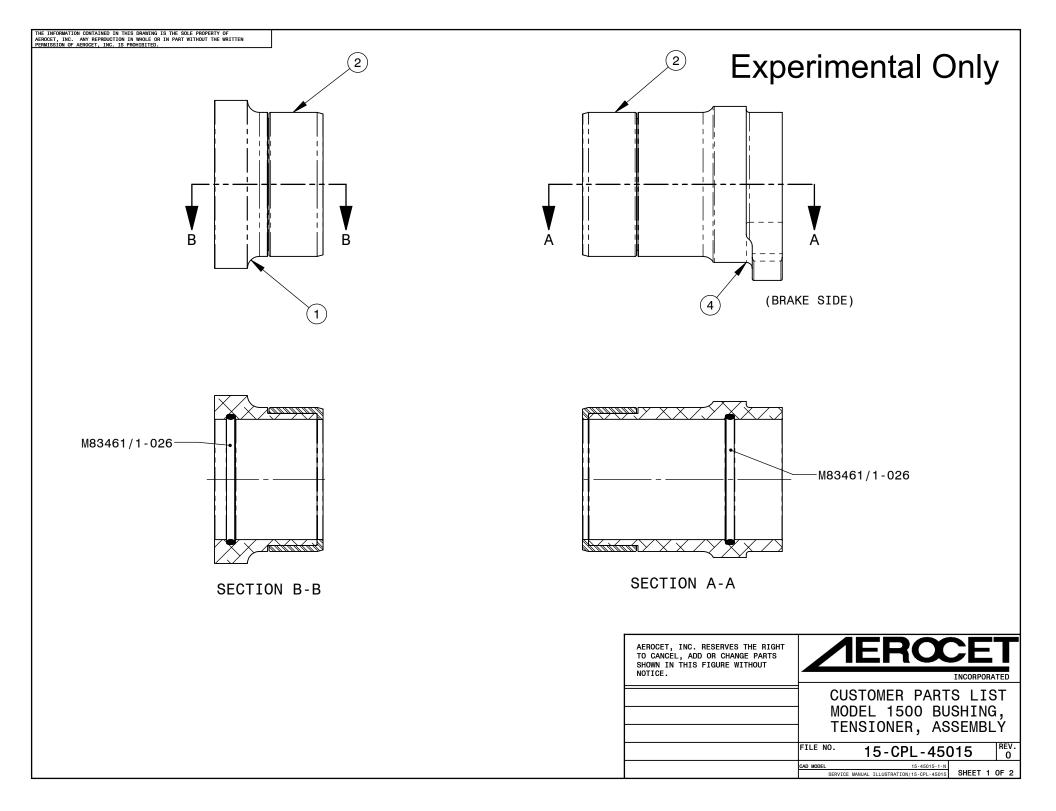
THE INFORMATION CONTAIN AEROCET, INC. ANY REPR PERMISSION OF AEROCET,	ED IN THIS DRAW DUCTION IN WHOL INC. IS PROHIBI	ING IS THE SOLE PROPE E OR IN PART WITHOUT TED.	RTY OF THE WRITTEN			
			PARTS LI	ST FOR 15-45000 MAIN GEAR ASSEMBLY		
ITEM NO.	QTY.					
1	4	PART	15-22102	WASHER, FLAT, PLASTIC, Ø1/2		
2	1	PART	15-45005	BRAKE MOUNT, AEROCET MODEL 1500 FLOATS		
3	2	PART	15-45006	UPPER MAIN LANDING GEAR MOUNT		
4	1	PART	15-45007	TORQUE TUBE, UPPER MAIN LANDING GEAR		
5	1	PART	15-45008	UPPER MAIN LANDING GEAR LINK		
6	1	PART	15-45010	GEAR TRUCK ATTACHMENT HOUSING, MAIN GEAR		
7	1	PART	15-45011	AXLE, MAIN LANDING GEAR		
8	2	PART	15-45013	PIN, MAIN GEAR		
9	1	ASSY	15-45015-1	BUSHING, TENSIONER, SLEEVED, ASSEMBLY, NON-	BRAKE SIDE, MAIN GEAR	
10	1	ASSY	15-45015-2	BUSHING, TENSIONER, SLEEVED, ASSEMBLY, BRAK	E SIDE, MAIN GEAR	
11	1	PART	15-45020	ACTUATOR ARM, UPPER MAIN LANDING GEAR		
12	1	PART	15-45021	EXTENSION SPRING ARM, UPPER MAIN LANDING GE	AR ASSEMBLY	
13	1	PART	15-45023	STOP BRACKET, MAIN LANDING GEAR		
14	1	PART	15-45024	SPACER, ACTUATOR SIDE, UPPER MAIN LANDING G	EAR	
15	1	PART	15-45027	MAGNET CARRIER ARM, MAIN GEAR		
16	1	PART	15-45028	MAGNET, RING STYLE		
17	1	PART	15-45031	BRACKET, MAIN ACTUATOR SUPPORT ASSEMBLY		
18	1	PART	15-45032	SHAFT, MAIN ACTUATOR SUPPORT		
19	1	PART	15-45033	SPACER, MAIN ACTUATOR SUPPORT ASSEMBLY		
20	1	PART	15-45034	BUSHING, MAIN ACTUATOR SUPPORT ASSEMBLY		
21	1	PART	15-45039	WASHER, FLAT, LARGE AREA, MAIN GEAR ASSEMBL		
22	2	PART	15-45040	BRACKET, MAIN GEAR SENSOR MOUNTING		
23	1	ASSY	15-45200	OLEO ASSEMBLY, MAIN GEAR		
24	1	PART	35A-45035	SPRING BUSHING		
25	2	HRDWR	4615-SHD-01000	ROD WIPER SEAL, PARKER P/N		
26	1	HRDWR	5.00-5	TIRE TUBE [TR67(A) VALVE STEM]		
27	1	HRDWR	5.00-5 6 PLY	TIRE PER FAA APPROVED TSO-C62		
28	2	HRDWR	59060-1-T-03-A	PROXIMITY SENSOR, MAGNETIC REED, STAINLESS	STEEL	
29	1	PART	65-42117	WASHER		
30	2	HRDWR	750-0000-3/8	THRED-SEAL (PARKER)		
					AEROCET, INC. RESERVES THE RIGHT TO CANCEL, ADD OR CHANGE PARTS SHOWN IN THIS FIGURE WITHOUT NOTICE.	
						CUSTOMER PARTS LIST MODEL 1500 MAIN GEAR ASSEMBLY
						CAD MODEL     15-45000     P01       CAD MODEL     15-45000-D     SHEET 4 0F 6

			PARTS LI	ST FOR 15-45000 MAIN GEAR ASSEMBLY	
ITEM NO.	QTY.	TYPE	PART NUMBER	DESCRIPTION	
31	1	HRDWR	AN3-12A	BOLT - MACHINE, AIRCRAFT	
32	5	HRDWR	AN3-13A	BOLT - MACHINE, AIRCRAFT	
33	1	HRDWR	AN310-4	NUT, CASTELLATED	
34	2	HRDWR	AN310C6	NUT, CASTELLATED, STAINLESS	
35	1	HRDWR	AN316-5R	JAM NUT, RIGHT HAND THREADS	
36	2	HRDWR	AN3C11A	BOLT - MACHINE, AIRCRAFT, STAINLESS	
37	2	HRDWR	AN3C5A	BOLT - MACHINE, AIRCRAFT, STAINLESS	
38	1	HRDWR	AN4-11A	BOLT - MACHINE, AIRCRAFT	
39	1	HRDWR	AN4-12	BOLT - MACHINE, AIRCRAFT	
40	2	HRDWR	AN4C5A	BOLT - MACHINE, AIRCRAFT, STAINLESS	
41	8	HRDWR	AN4CXXX	BOLT - MACHINE, AIRCRAFT, STAINLESS	
42	2	HRDWR	AN4H5A	BOLT - MACHINE, AIRCRAFT	
43	2	HRDWR	AN6C20	BOLT - MACHINE, AIRCRAFT	
44	1	HRDWR	M81935/2-04	ROD END, FEMALE	
45	2	HRDWR	MS16624-4037	RETAINING RING, EXTERNAL	
46	2	HRDWR	MS16624-4050	RETAINING RING, EXTERNAL	
47	1	HRDWR	MS17825-6	NUT, SELF-LOCKING, CASTELLATED, NON-METALLIC INSERT	
48	1	BULK	MS20995C20	SAFETY WIRE, Ø.020, STAINLESS	
49	1	HRDWR	MS21025-20	NUT, CASTELLATED, HEXAGON	
50	2	HRDWR	MS21044C3	NUT, SELF-LOCKING, REGULAR HEIGHT, STAINLESS	
51	2	HRDWR	MS21044C4	NUT, SELF-LOCKING, STAINLESS	
52	3	HRDWR	MS21044N3	NUT, SELF-LOCKING, REGULAR HEIGHT	
53	2	HRDWR	MS21083C3	NUT, SELF-LOCKING, LOW HEIGHT, STAINLESS	
54	8	HRDWR	MS21083C4	NUT, SELF-LOCKING, LOW-HEIGHT, STAINLESS	
55	1	HRDWR	MS21083N04	NUT, SELF-LOCKING, LOW-HEIGHT	
56	3	HRDWR	MS21083N3	NUT, SELF-LOCKING, LOW-HEIGHT	
57	1	HRDWR	MS21083N4	NUT, SELF-LOCKING, LOW HEIGHT	
58	1	HRDWR	MS24665-153	COTTER PIN	
59	2	HRDWR	MS24665-300	COTTER PIN	
60	1	HRDWR	MS24665-300	COTTER PIN	

AEROCET, INC. RESERVES THE RIGHT TO CANCEL, ADD OR CHANGE PARTS SHOWN IN THIS FIGURE WITHOUT NOTICE.		ED
	CUSTOMER PARTS LIST MODEL 1500 MAIN GEAF ASSEMBLY	
		REV. P01
	CAD MODEL 15-45000-D SERVICE MANUAL ILLUSTRATION/15-CPL-45000 SHEET 5 OF	F 6

			PARTS LI	ST FOR 15-45000 MAIN GEAR ASSEMBLY
ITEM NO.	QTY.	TYPE	PART NUMBER	DESCRIPTION
61	1	HRDWR	MS24665-362	COTTER PIN
62	1	HRDWR	MS35275-218	MACHINE SCREW, DRILLED PHILLISTER HEAD
63	2	HRDWR	NAS1149C0363R	WASHER, FLAT, STAINLESS
64	6	HRDWR	NAS1149C0363R	WASHER, FLAT, STAINLESS
65	10	HRDWR	NAS1149C0416R	WASHER, FLAT, STAINLESS
66	10	HRDWR	NAS1149C0463R	WASHER, FLAT, STAINLESS
67	1	HRDWR	NAS1149C0663R	WASHER, FLAT, STAINLESS
68	4	HRDWR	NAS1149C0832R	WASHER, FLAT, STAINLESS
69	2	HRDWR	NAS1149CN432R	WASHER, FLAT, STAINLESS
70	7	HRDWR	NAS1149D0316K	WASHER, FLAT
71	5	HRDWR	NAS1149D0363K	WASHER, FLAT
72	2	HRDWR	NAS1149D0416K	WASHER, FLAT
73	4	HRDWR	NAS1149D0463K	WASHER, FLAT
74	2	HRDWR	NAS1523AA6B	STAT-0-SEAL (ALT. USE 600-015-3/8 PARKER P/N)(OR USE NAS1523AA6F)
75	4	HRDWR	TFI-0304-04	PLAIN BEARING, FLANGED (iglide P/N)
76	4	HRDWR	TFI-0405-03	PLAIN BEARING, FLANGED (iglide P/N)
77	8	HRDWR	TFI-0405-04	PLAIN BEARING, FLANGED (iglide P/N)
78	2	HRDWR	TFI-0809-06	PLAIN BEARING, FLANGED (iglide P/N)
79	2	HRDWR	TFI-1618-08	PLAIN BEARING, FLANGED (iglide P/N)
80	1	HRDWR	TSI-1011-04	IGLIDE T500, PLAIN BEARING (iglide P/N)
81	1	ASSY	15-45100	TRUCK ASSEMBLY, MAIN LANDING GEAR
82	1	ASSY	15-51550	BRAKE CALIPER ASSEMBLY, 1430 GW RATING
83	1	ASSY	15-51070	5.00-5 MAIN WHEEL ASSEMBLY, AEROCET MODEL 1500 FLOATS
84	1	ASSY	15-45400	ACTUATOR CYLINDER, MAIN GEAR
85	1	PART	15-45022	LINK, EXTENSION SPRING, MAIN GEAR
86	1	PART	15-45046	EXTENSION SPRING, MAIN GEAR
87	4	PART	15-45041	TRUCK ATTACHMENT HOUSING, REINFORCEMENT BUSHING

AEROCET, INC. RESERVES THE RIGHT TO CANCEL, ADD OR CHANGE PARTS SHOWN IN THIS FIGURE WITHOUT NOTICE.		TED
	CUSTOMER PARTS LIS MODEL 1500 MAIN GEA ASSEMBLY	-
	FILE NO. 15-CPL-45000	REV. P01
	CAD MODEL 15-45000-D SERVICE MANUAL ILLUSTRATION/15-CPL-45000 SHEET 6 C	)F 6

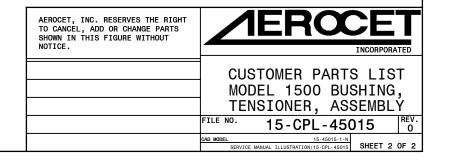


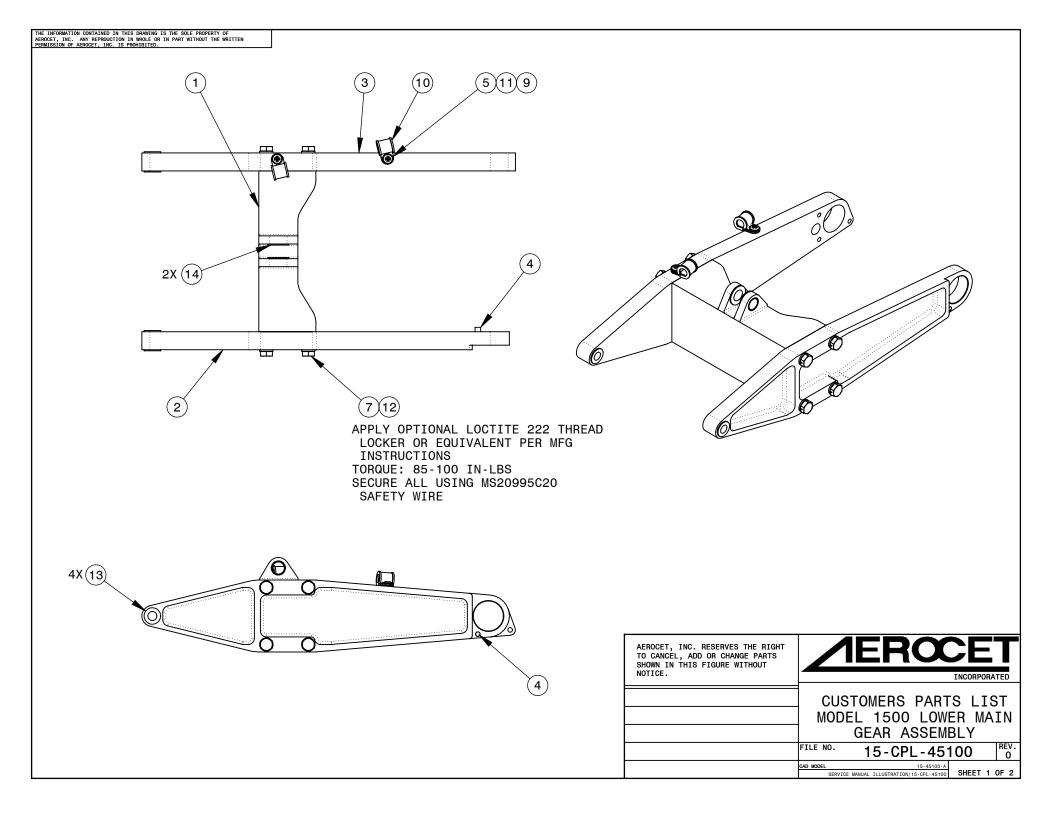
E INFORMATION CONTAINED IN THIS ROCET, INC. ANY REPRDUCTION IN RMISSION OF AEROCET, INC. IS PRO	WHOLE OR IN PART WIT				1
ITEM NO.	-2/QTY	- 1 / QTY	TYPE	PART NUMBER	DESCRIPTION
1	-	1	PART	15-45016-1	BUSHING, TENSIONER, SLEEVED, NON-BRAKE SIDE, MAIN GEAR ASSEMBLY
2	1	1	PART	15-45017	TENSIONER SLEEVE, STAINLESS, MAIN GEAR ASSEMBLY
3	1	1	HRDWR	M83461/1-026	0-RING (ALT. USE MS28775-026)
4	1	-	PART	15-45016-2	BUSHING, TENSIONER, SLEEVED, BRAKE SIDE, MAIN GEAR ASSEMBLY

NOTES:

1. GET REPLACEMENT AS AN ASSEMBLY ONLY, OR REPALACE YOUR ORINGS.

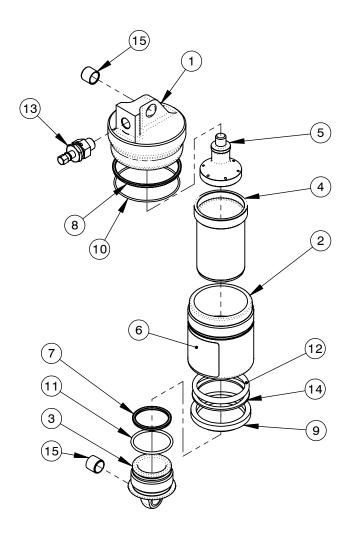
## **Experimental Only**

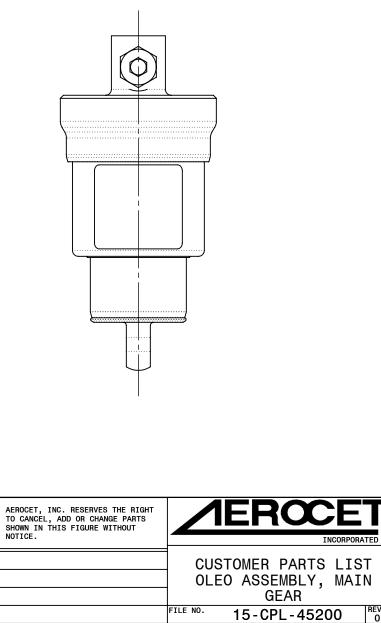




THE INFORMATION CONTINUED IN THIS DRAWING IS THE SOLE PROPERTY OF ARROCET, INC. ANY REPRODUCTION IN WHOLE OR IN PART WITHOUT THE WRITTEN PERMISSION OF AEROCET, INC. IS PROHIBITED.								
PARTS LIST FOR 15-45100 LOWER MAIN GEAR ASSEMBLY								
ITEM NO.	Default /QTY	TYPE	PART NUMBER	DESCRIPTION				
1	1	PART	15-45101	TRUSS, TRUCK ASSEMBLY, MAIN LANDING GEAR				
2	1	PART	15-45104-1	ARM, LHS, TRUCK ASSEMBLY, MAIN LANDING GEAR				
3	1	PART	15-45104-2	ARM, RHS, TRUCK ASSEMBLY, MAIN LANDING GEAR				
4	1	PART	15-45105	LOCKPIN, MAIN LANDING GEAR				
5	1	HRDWR	AN525-10R10	WASHER HEAD SCREW				
6	1	HRDWR	AN525-10R16	WASHER HEAD SCREW				
7	8	HRDWR	AN5H11A	BOLT - MACHINE, AIRCRAFT				
8	1	BULK	MS20995C20	SAFETY WIRE, Ø.020, STAINLESS				
9	2	HRDWR	MS21083N3	NUT, SELF-LOCKING, LOW-HEIGHT				
10	2	HRDWR	MS21919WDG4	WEDGE CLAMP				
11	2	HRDWR	NAS1149D0363K	WASHER, FLAT				
12	8	HRDWR	NAS1149D0563K	WASHER, FLAT				
13	4	HRDWR	TFI-0607-06	PLAIN BEARING, FLANGED (iglide P/N)				
14	2	HRDWR	TFI-0809-06	PLAIN BEARING, FLANGED (iglide P/N)				

AEROCET, INC. RESERVES THE RIGHT TO CANCEL, ADD OR CHANGE PARTS SHOWN IN THIS FIGURE WITHOUT NOTICE.		
	CUSTOMERS PARTS LIST MODEL 1500 LOWER MAIN GEAR ASSEMBLY	
	FILE NO. 15-CPL-45100	•
	CAD MODEL 15-45100-A SERVICE MANUAL TILLUSTRATION/15-CPL-45100 SHEET 2 OF 2	2

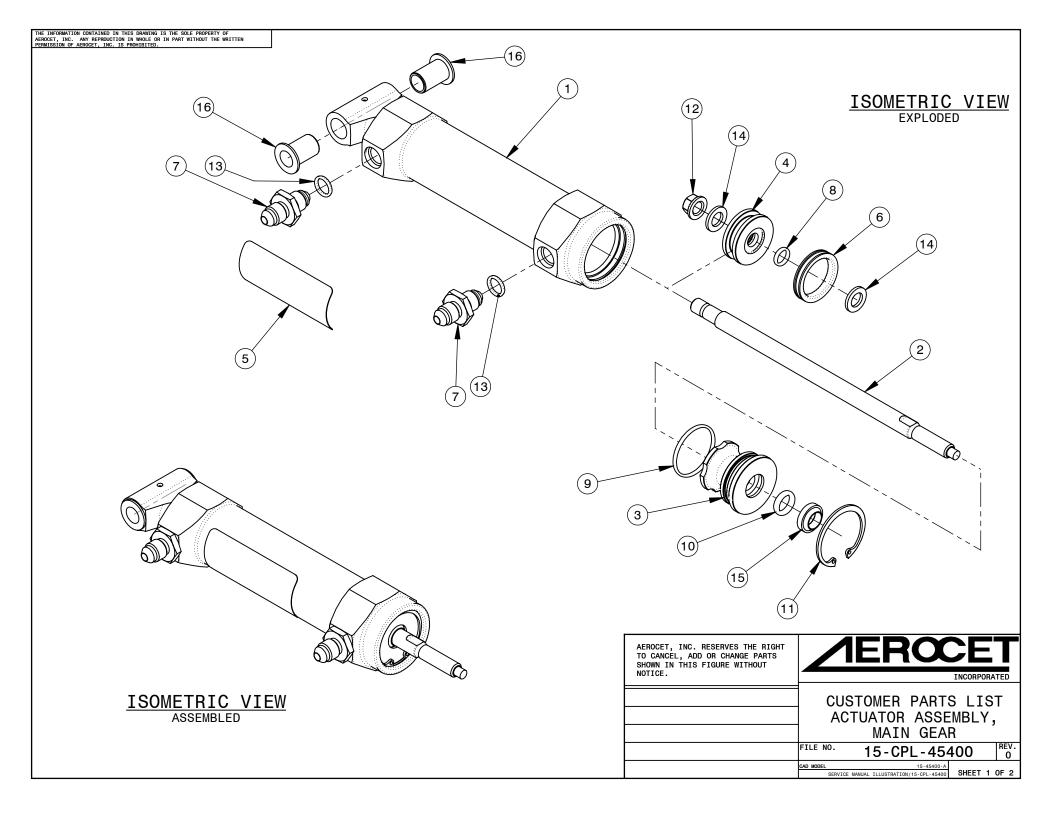




rev. O L 15-45200-A SERVICE MANUAL ILLUSTRATION/15-CPL-45200 CAD MODEL SHEET 1 OF 2

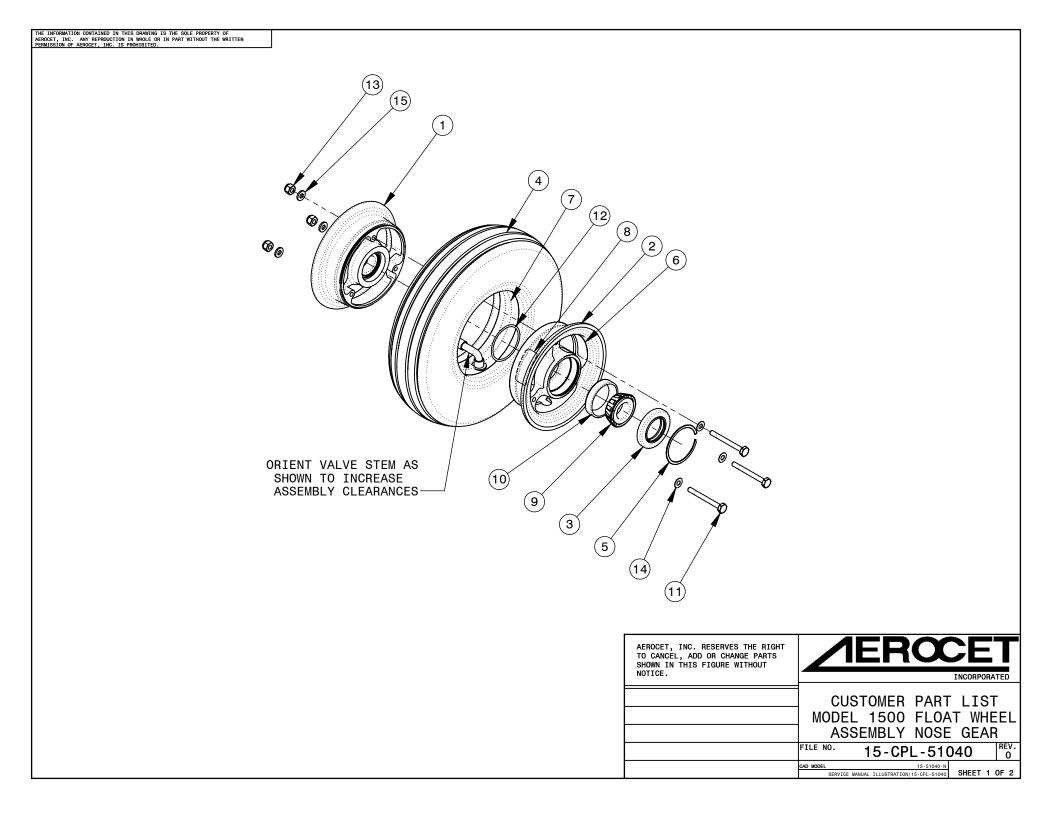
THE INFORMATION CONTAINED IN THIS DRAWING IS THE SOLE PROPERTY OF AEROCET, INC. ANY REPROUCTION IN WHOLE OR IN PART WITHOUT THE WRITTEN PERMISSION OF AEROCET, INC. IS PROVIDITED.			TTEN		
PARTS LIST FOR 15-45200 OLEO ASSEMBLY, MAIN GEAR					
ITEM NO.	QTY	TYPE	PART NUMBER	DESCRIPTION	
1	1	PART	15-45201	TOP CAP, OLEO ASSEMBLY, MAIN GEAR	
2	1	PART	15-45202	CYLINDER, OLEO ASSEMBLY, MAIN GEAR	
3	1	PART	15-45203	BOTTOM CAP, OLEO ASSEMBLY, MAIN GEAR	
4	1	PART	15-45204	PISTON, OLEO ASSEMBLY, MAIN GEAR	
5	1	PART	15-45205	METERING PISTON, OLEO ASSEMBLY, MAIN GEAR	
6	1	PART	15-45250	PLACARD, OLEO, MAIN GEAR ASSEMBLY	
7	1	HRDWR	4615-12501375	POLYPAK SEAL, STD, PARKER P/N	
8	1	HRDWR	4615-12502625	POLYPAK SEAL, STD, PARKER P/N	
9	1	HRDWR	4615-SHD-02000	ROD WIPER SEAL, PARKER PN	
10	1	HRDWR	M83461/1-038	0-RING (ALT. USE MS28775-038)	
11	1	HRDWR	M83461/1-129	0-RING (ALT. USE MS28775-129)	
12	1	HRDWR	M83461/1-329	O-RING (ALT. USE MS28775-329)	
13	1	HRDWR	MS28889-2	HIGH PRESSURE CHARGING VALVE	
14	1	HRDWR	N1444-90 8-329	BACK-UP RING, (PARKER PN)	
15	2	HRDWR	TSI-0809-08	IGLIDE T500, PLAIN BEARING (iglide P/N)	

AEROCET, INC. RESERVES THE RIGHT TO CANCEL, ADD OR CHANGE PARTS SHOWN IN THIS FIGURE WITHOUT NOTICE.	
	CUSTOMER PARTS LIST OLEO ASSEMBLY, MAIN GEAR
	FILE NO. 15-CPL-45200
	CAD MODEL 15-45200-A SERVICE MANUAL ILLUSTRATION/15-CPL-45200 SHEET 2 OF 2



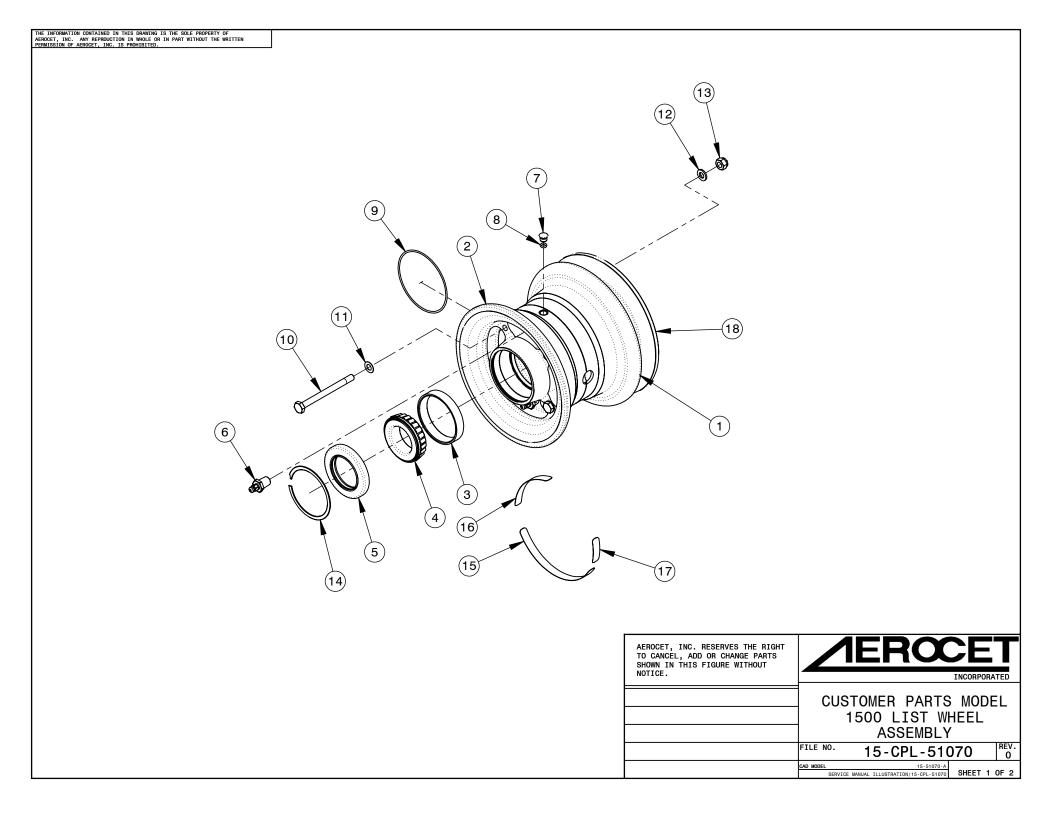
HE INFORMATION CONTAINED EROCET, INC. ANY REPRDU ERMISSION OF AEROCET, IN	ICTTON IN WHOLE OR 1	S THE SOLE PROPERTY OF IN PART WITHOUT THE WRI	TTEN	
			PARTS LIST FOR	15-45400 ACTUATOR ASSEMBLY, MAIN GEAR
ITEM NO.	QTY.	TYPE	PART NUMBER	DESCRIPTION
1	1	PART	15-45401	ACTUATOR CYLINDER, MAIN GEAR ACTUATOR
2	1	PART	15-45402	ACTUATOR ROD, MAIN GEAR ACTUATOR
3	1	PART	15-45409	CYLINDER HEAD, NOSE & MAIN GEAR ACTUATOR
4	1	PART	35A-45407	PISTON, MAIN GEAR ACTUATOR
5	1	PART	35A-45412	CAUTION PLACARD, HYDRAULIC ACTUATOR
6	1	HRDWR	4115B001TP013	PISTON T-SEAL (PARKER P/N)
7	2	HRDWR	AS5174D0404	UNION, FLARED TUBE (AN815-4D, OBS.)
8	1	HRDWR	M83461/1-011	0-RING (ALT. USE MS28775-011)
9	1	HRDWR	M83461/1-023	0-RING (ALT. USE MS28775-023)
10	1	HRDWR	M83461/1-110	O-RING (ALT. P/N USE MS28775-110)
11	1	HRDWR	MS16625-1131	RETAINING RING, INTERNAL, BASIC
12	1	HRDWR	MS21042-5	NUT, SELF-LOCKING
13	2	HRDWR	MS28778-4	O-RING, STRAIGHT THREAD TUBE FITTING BOSS
14	2	HRDWR	NAS1149F0563P	WASHER, FLAT
15	1	HRDWR	P4615A90 375SHD	WIPER RING, PARKER P/N, MOLYTHANE MATERIAL
16	2	HRDWR	TFI-0607-12	PLAIN BEARING, FLANGED (iglide P/N)

AEROCET, INC. RESERVES THE RIGHT TO CANCEL, ADD OR CHANGE PARTS SHOWN IN THIS FIGURE WITHOUT NOTICE.	
	CUSTOMER PARTS LIST ACTUATOR ASSEMBLY, MAIN GEAR
	FILE NO. 15-CPL-45400 0
	CAD MODEL 15-45400-A SERVICE MANUAL TILLUSTRATION/15-CPL-45400 SHEET 2 OF 2



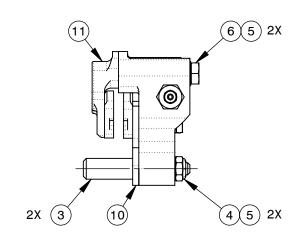
AEROCET, INC. ANY REPROUCTION IN WHOLE OR IN PART WITHOUT THE WRITTEN PERMISSION OF AEROCET, INC. IS PROHIBITED.				
			PARTS LIST FO	R 15-51040 WHEEL ASSEMBLY, NOSE GEAR
ITEM NO.	QTY	TYPE	PART NUMBER	DESCRIPTION
1	1	PART	15-51041-1	WHEEL HALF A, 2.0" X 4.0" WHEEL ASSEMBLY
2	1	PART	15-51041-2	WHEEL HALF B, 2.0" X 4.0" WHEEL ASSEMBLY
3	2	PART	15-51043	GREASE SEAL
4	1	PART	15-51044	2.80/2.50 - 4 4 PLY TIRE
5	2	PART	15-51045	RETAINING RING, INTERNAL, LIGHT DUTY
6	1	PART	15-51046	PLACARD, IDENTIFICATION, 15-51040 WHEEL ASSEMBLY
7	1	HRDWR	2.80/2.50-4	TIRE TUBE
8	1	PART	35A-51621	WARNING PLACARD
9	2	HRDWR	A6075	BEARING CONE, TIMKEN P/N
10	2	HRDWR	A6162	BEARING CUP, TIMKEN P/N
11	3	HRDWR	AN3-17A	BOLT - MACHINE, AIRCRAFT
12	1	HRDWR	M83461/1-029	0-RING (ALT. USE MS28775-029)
13	3	HRDWR	MS21044N3	NUT, SELF-LOCKING, REGULAR HEIGHT
14	3	HRDWR	NAS1149D0316K	WASHER, FLAT
15	3	HRDWR	NAS1149D0363K	WASHER, FLAT

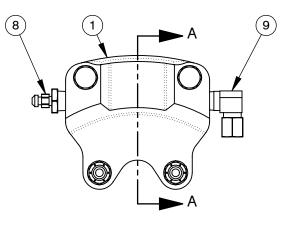
AEROCET, INC. RESERVES THE RIGHT TO CANCEL, ADD OR CHANGE PARTS SHOWN IN THIS FIGURE WITHOUT NOTICE.	
	CUSTOMER PART LIST MODEL 1500 FLOAT WHEEL ASSEMBLY NOSE GEAR
	FILE NO. 15-CPL-51040 0
	CAD MODEL 15-51040-N SERVICE MANUAL ILLUSTRATION/15-CPL-51040 SHEET 2 OF 2

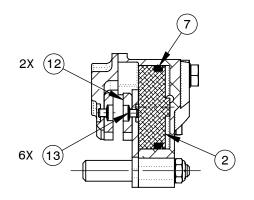


EROCET, INC.	ANY REPROUCT		THE SOLE PROPERTY OF N PART WITHOUT THE WRITTEN				
PARTS LIST FOR 15-51070 WHEEL ASSEMBLY, MAIN GEAR							
ITEM NO.	QTY	TYPE	PART NUMBER	DESCRIPTION			
1	1	PART	65-42174-2	WHEEL HALF B			
2	1	PART	65-42174-1	WHEEL HALF A			
3	2	HRDWR	08231-20629	BEARING CUP, TIMKEN P/N*			
4	2	HRDWR	08125-20629	BEARING CONE, TIMKEN P/N*			
5	2	PART	65-42184	WHEEL SEAL, 1 1/2" NOMINAL SHAFT			
6	2	ASSY	65-42180	BRAKE BLEEDER ASSEMBLY, 1/8-27 NPT			
7	2	PART	65-42181	PLUG			
8	2	HRDWR	M83461/1-007	0-RING (ALT. USE MS28775-007)			
9	1	HRDWR	M83461/1-039	0-RING (ALT. USE MS28775-039)			
10	4	HRDWR	AN4-30A	BOLT - MACHINE, AIRCRAFT			
11	4	HRDWR	NAS1149D0416K	WASHER, FLAT			
12	4	HRDWR	NAS1149D0463K	WASHER, FLAT			
13	4	HRDWR	MS21044N4	NUT, SELF-LOCKING, REGULAR HEIGHT			
14	2	PART	65-42183	RETAINING RING, INTERNAL			
15	1	PART	65-42176	FILLING INSTRUCTIONS PLACARD			
16	1	PART	15-51072	IDENTIFICATION PLACARD, 15-51070 MAIN WHEEL ASSEMBLY, AEROCET MODEL 1500 FLOATS			
17	1	PART	65-42198	WARNING PLACARD			
18	1	PART	15-51075	BRAKE DISC, FOR AEROCET MODEL 1500 MAIN WHEEL			

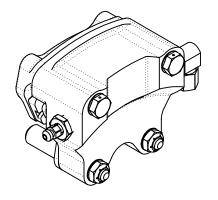
	AEROCET, INC. RESERVES THE RIGHT TO CANCEL, ADD OR CHANGE PARTS SHOWN IN THIS FIGURE WITHOUT NOTICE.		ED
		CUSTOMER PARTS MODEL 1500 LIST WHEEL ASSEMBLY	
ſ		<sup>FILE №.</sup> 15-CPL-51070	REV. O
		CAD MODEL 15-51070-A SERVICE MANUAL ILLUSTRATION/15-CPL-51070 SHEET 2 OF	F 2

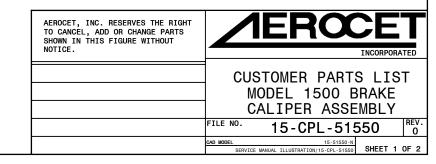






SECTION A-A





THE INFORMATION CONTAINED IN THIS DRAWING IS THE SOLE PROPERTY OF AEROCET, INC. ANY REPROLUCTION IN WHOLE OR IN PART WITHOUT THE WRITTEN PENNISSION OF AEROCET, INC. IS PROHIBITED.			ITTEN		
PARTS LIST FOR 15-51550 BRAKE CALIPER ASSEMBLY					
ITEM NO.	QTY	TYPE	PART NUMBER	DESCRIPTION	
1	1	PART	15-51554	BRAKE BODY, 5.00-5, BRAKE ASSEMBLY	
2	1	PART	35A-51656	BRAKE PISTON	
3	2	PART	15-51557	ANCHOR PIN, 5.00-5, BRAKE ASSEMBLY	
4	2	HRDWR	MS21083N4	NUT, SELF-LOCKING, LOW HEIGHT	
5	4	HRDWR	NAS1149D0416K	WASHER, FLAT	
6	2	HRDWR	AN4H17A	BOLT - MACHINE, AIRCRAFT	
7	1	HRDWR	MS28775-222	O-RING, NITRILE	
8	1	ASSY	65-42180	BRAKE BLEEDER ASSEMBLY, 1/8-27 NPT	
9	1	PART	15-47023	TUBE FITTING, 3/16 X 1/8 NPT, 90 ELBOW	
10	1	PART	15-51561	INNER LINING PLATE, 5.00-5, BRAKE ASSEMBLY	
11	1	PART	15-51565	BACK PLATE	
12	2	PART	15-51555	BRAKE LINING, 5.00-5, BRAKE ASSEMBLY	
13	6	ASSY	RA105-002	BRAKE RIVET (RAPCO P/N)	

AEROCET, INC. RESERVES THE RIGHT TO CANCEL, ADD OR CHANGE PARTS SHOWN IN THIS FIGURE WITHOUT NOTICE.	
	CUSTOMER PARTS LIST MODEL 1500 BRAKE CALIPER ASSEMBLY
	FILE NO. 15-CPL-51550 0
	CAD MODEL 15-51550-N SERVICE MANUAL THEUSTRATION/15-CPI-51550 SHEET 2 OF 2